

April 9, 2021 1:30 – 3:00 p.m.

Virtual Location via Zoom:

https://bloomington.zoom.us/j/92091949044?pwd=S0ZuNTdlUVV4c0R3TStlQ1BLTkRCdz09 Find your local number: https://bloomington.zoom.us/u/aXYEsRl2K

Clicking on the link will take you to the meeting. You will automatically receive a dial-in number if you want to use your phone for audio and not your computer microphone.

- I. Call to Order and Introductions
- II. Approval of the Agenda*
- III. Approval of the Minutes*
 - a. March 12, 2021
- IV. Communications from the Chair
- V. Reports from Officers and/or Committees
 - a. Citizens Advisory Committee
 - b. Technical Advisory Committee
- VI. Reports from the MPO Staff
 - a. BMCMPO FY 2022 2026 Transportation Improvement Program Call for Projects
 - b. American Rescue Plan Summary

VII. Old Business

- a. Final Draft FY 2022 Unified Planning Work Program*
 - (1) Planning Emphasis Areas
 - (2) Budget Constraints
 - (3) Work Elements
- b. FY 2021-2022 UPWP Adoption Resolution FY 2021-02*

VIII. New Business

- a. Coordinated Human Services Public Transportation Plan
 - (1) https://www.surveymonkey.com/r/Indiana Transportation
 - (2) https://www.surveymonkey.com/r/Indiana transportes espanol
- IX. Communications from Committee Members (non-agenda items)
 - a. Topic Suggestions for Future Agendas
- X. Upcoming Meetings
 - a. Technical Advisory Committee April 28, 2021 at 10:00 a.m. (Virtual)
 - b. Citizens Advisory Committee April 28, 2021 at 6:30 p.m. (Virtual)
 - c. Policy Committee May 14, 2021 at 1:30 p.m. (Virtual)

Adjournment

Auxiliary aids for people with disabilities are available upon request with adequate notice. Please call <u>812-349-3429</u> or e-mail <u>human.rights@bloomington.in.gov</u>.

^{*}Action Requested / Public comment prior to vote (limited to five minutes per speaker).



March 12, 2021

1:30 – 3:00 p.m.

Virtual Location via Zoom:

https://bloomington.zoom.us/j/97881454524?pwd=YUIxQVZUcmtzZTVaM2IIT2J4YS8zQT09

Policy Committee Present: Lisa Ridge, Sarah Ryterband, Jason Banach, Penny Githens, Nate Nickel (proxy), Kent McDaniel, Scott Robinson (proxy), Pam Samples, Kate Wiltz, Chris Wahlman (proxy).

Staff present: Pat Martin, Ryan Clemens

- Call to Order and Introductions
- II. Approval of the Agenda*
 - **Scott Robinson motioned for approval. Sarah Ryterband seconded. Motion carried by roll call vote 9:0:1 Approved.
- III. Approval of the Minutes*
 - a. February 12, 2021
 - **Sarah Ryterband motioned for corrections and approval. Penny Githens seconded. Motion carried by roll call vote 9:0:1 Approved.
- IV. Communications from the Chair None.
- V. Reports from Officers and/or Committees
 - Citizens Advisory Committee
 Sarah Ryterband reported the CAC met and recommended amendments to the FY 2020 2024 TIP and the submission of the Draft FY 2022 UPWP to the Policy Committee.
 - Technical Advisory Committee
 Lew May reported that the TAC met and recommended amendments to the FY 2020 2024 TIP and the submission of the Draft FY 2022 UPWP to the Policy Committee.

McDaniel joined the meeting.

- VI. Reports from the MPO Staff
 - a. Pat Martin reported on the number of surveys completed for the Coordinated Human Services Public Transportation Plan https://www.surveymonkey.com/r/Indiana_Transportation. Staff requested assistance with completion of the survey by committee representatives, community organizations, and resident distribution noting that INDOT's consultants for the Plan will attend the next TAC and CAC meetings for background, steps forward, and completion timetable. Discussion ensued.
 - b. Pat Martin and Ryan Clemens noted the *FY 2022 2026 Transportation Improvement Program* (TIP) Call for Projects announcement effective Monday, March 15, 2021. Local Public Agencies (LPAs) may apply for project funding under the Surface Transportation Block Grant Program (STBG), the Highway Safety Improvement Program (HSIP), the Transportation Alternatives Program (TA), and Section 164 Penalty funds. Applicants for funding from these programs must have electronic application submissions to the BMCMPO staff by 5:00 PM on Friday, April 30,

2021. The staff further noted application review process, the draft program development timeline, opportunities public comment, and the final adoption schedule.

VII. Old Business - None.

VIII. New Business

- a. FY 2020 2024 Transportation Improvement Program Amendments*
 - (1) DES#1902890 INDOT Seymour District IDIQ Bridge Maintenance at various locations.
 - (2) DES#2100084 Monroe County Bridge Inspections, FY 2022 to FY 2025.

 Ryan Clemens presented the proposed FY 2020 2024 TIP Amendments for DES#

 DES#1902890 and DES# DES#2100084 to the Policy Committee members. **Sarah

 Ryterband motioned for approval of the FY 2020 2024 TIP Amendments as presented.

 Kent McDaniel seconded. Motion carried by roll call vote 11:0 Approved.
- b. Draft FY 2022 Unified Planning Work Program*
 - (1) FHWA/FTA Planning Emphasis Areas
 - (2) Budget Constraints
 - (3) Work Elements

Pat Martin presented the Draft FY 2022 Unified Planning Work Program (UPWP) recommended for approval by the Technical Advisory Committee (TAC0 and Citizens Advisory Committee (CAC) noting that the UPWP constitutes documented work the BMCMPO staff will undertake in FY 2020 spanning from July 1, 2021 to June 30, 2022. He further highlighted the official FHWA/FTA Planning Emphasis Areas and specific work tasks & elements that shall address these national transportation priorities. Martin further noted INDOT's FY 2022 federal planning funds allocation decrease in comparison to FY 2021. However, the staff proposed the use of unexpended FY 2020 planning funds (\$50,000 federal funds, \$12,500 local match, total \$62,500) to the baseline FY 2022 total budget thereby enabling the a Alternative Fuels and Infrastructure Assessment Needs Study for Bloomington Transit. (Work Element 503). The proposed overall FY 2022 UPWP budget is \$404,857.00. Finally, Martin highlighted major FY 2022 work elements that include development of a new FY 2022 – 2026 Transportation Improvement Program (TIP) and the special Bloomington Transit study examining the costs-benefits of compressed natural gas versus total electric vehicles, and the infrastructure requirements for a fleet conversion away from diesel fuel vehicles. Discussion ensued. **Sarah Ryterband motioned to approve the submission of the Draft FY 2022 UPWP to INDOT. Robinson seconded. Motion carried by roll call vote 10:1 - Approved.

- IX. Communications from Committee Members (non-agenda items)
 - b. Topic Suggestions for Future Agendas
 - (1) Ken McDaniel stated that Bloomington Transit has initiated a search for a new General Manager with the impending retirement of Lew May and the end of 2021. Sarah Ryterband urged distribution of the Coordinated Human Services Public Transportation Plan Survey. The study consultant will attend the March 24 CAC and TAC meetings.

Upcoming Meetings

- a. Policy Committee April 9, 2021 at 1:30 p.m. (Virtual)
- b. Technical Advisory Committee March 24, 2021 at 10:00 a.m. (Virtual)
- c. Citizens Advisory Committee March 24, 2021 at 6:30 p.m. (Virtual)

Adjournment

** Kent McDaniel motion to adjourn. Sarah Ryterband seconded. Motion carried.

*Action Requested / Public comment prior to vote (limited to five minutes per speaker).

Auxiliary aids for people with disabilities are available upon request with adequate notice. Please call <u>812-349-3429</u> or e-mail <u>human.rights@bloomington.in.gov</u>.





March 15, 2021

Call for Projects

Fiscal Years 2022 - 2026 Transportation Improvement Program

The Bloomington-Monroe County Metropolitan Planning Organization (BMCMPO) hereby announces a FY 2022 - 2026 Transportation Improvement Program (TIP) Call for Projects. BMCMPO funding from the Surface Transportation Block Grant Program (STBG), the Highway Safety Improvement Program (HSIP), the Transportation Alternatives Program (TA), and Section 164 Penalty funds will include programming awards for TIP program fiscal years. Local Public Agency (LPA) applicants for funding from these programs must have application submissions to the BMCMPO by 5:00 PM on Friday, April 30, 2021. Please contact BMCMPO staff if you have any questions about this Call for Projects. Please submit questions and applications electronically to clemensr@bloomington.in.gov and martipa@bloomington.in.gov.

The FY 2022 - 2026 TIP has the following development and approval schedule:

| Call for Projects Issued: | March 15, 2021 |
|--|--------------------|
| Application Deadline: | April 30, 2021 |
| Policy Committee Project Score Sheet Information: | May 14, 2021 |
| TAC/CAC Project Score Sheet Review & Draft TIP: | May 26, 2021 |
| Policy Committee Approval of Draft TIP Submission: | June 11, 2021 |
| Legal Advertisements: | June 12-13, 2021 |
| Thirty-Day Public Comment Period Begins: | June 14, 2021 |
| Draft TIP Submission to INDOT: | June 14, 2021 |
| Draft TIP Public Input Meeting (week of): | June 14, 2021 |
| Thirty-Day Public comment Period Ends: | July 13, 2021 |
| TAC/CAC Review of Final Draft FY 2022 - 2026 TIP: | August 25, 2021 |
| PC Approval of Final FY 2022 - 2026 TIP: | September 10, 2021 |
| Final Submission of FY 2022 - 2026 TIP to INDOT: | September 10, 2021 |

Funding

The chart below details the funding available for the FY 2022 - 2026 TIP. Please note the following restrictions on the programming of funds:

• **No Rollover:** The annual allocation of funds for each fiscal year must be spent within that specific fiscal year and may not roll forward to a future fiscal year. Any funds not spent from the fiscal year allocation will be lost. It is therefore very important to be as accurate and realistic as possible about project costs and schedules.

 Fiscal Years 2022 - 2024: These three fiscal years are currently programmed in the adopted FY 2020 - 2024 TIP. This document is available on the BMCMPO website for reference at https://bloomington.in.gov/mpo/transportation-improvement-program. This FY 2022 - 2026
 Call for Projects is an opportunity for Local Public Agencies (LPAs) to make adjustments to those years if needed.

Bloomington-Monroe Couty Metropolitan Planning Organization (BMCMPO) FY 2022 - 2026 TIP Program Levels*

| Program | FY 2022 | FY 2023 | FY 2024 | FY 2025 | FY 2026 | |
|---------------------|--------------|--------------|--------------|--------------|--------------|--|
| STPB | \$ 2,992,243 | \$ 2,992,243 | \$ 2,992,243 | \$ 2,992,243 | \$ 2,992,243 | |
| HSIP | \$ 430,795 | \$ 430,795 | \$ 430,795 | \$ 430,795 | \$ 430,795 | |
| TA | \$ 169,513 | \$ 169,513 | \$ 169,513 | \$ 169,513 | \$ 169,513 | |
| SEC. 164 PENALITY** | \$ 110,460 | \$ 110,460 | \$ 110,460 | \$ 110,460 | \$ 110,460 | |
| CARES 2021*** | \$ 340,051 | N.A. | N.A. N.A. | | N.A. | |
| TOTAL | \$ 4,043,062 | \$ 3,703,011 | \$ 3,703,011 | \$ 3,703,011 | \$ 3,703,011 | |

^{*}Source: INDOT-BMCMPO Local Share of Federal Formula Apportionments, 01-26-21.

Additional Guidance

The following information is provided as guidance for the preparation of FY 2022 - 2026 TIP project applications.

- Letting Date: All projects must identify an assigned Letting Date for inclusion in the TIP thereby allowing INDOT to build a project schedules when project are added to their management database. FHWA additionally tracks the percentage of projects that go to letting at their original proposed letting date as a measure of MPO performance. No project should have an assigned contract letting date later than March of any fiscal year. LPAs should select letting dates earlier than March if at all possible thereby ensuring enough post-letting time for INDOT to award bids, process financial approvals, and issue purchase orders for project funds before fiscal year closure.
- DES#: All projects must have an assigned a DES# from INDOT for inclusion in the TIP. INDOT has a special form for requesting a DES#. If an LPA wishes to include a new project in the TIP, please contact MPO staff for a copy of the DES# application. Staff will assist in filling the form and will then submit the form to INDOT on behalf of the LPA. INDOT will not amend any project into the State TIP (STIP) without an assigned DES#. Moreover, any projects that propose to use HSIP and TA funding must have their eligibility for such funds approved by INDOT before a project DES# issuance.

^{**}HSIP applicable projects.

^{***}Coronavirus Response and Relief Supplemental Appropriations Act, 2021 funding allocated to the BMCMPO by INDOT based on 2010 Census population that <u>must</u> have expenditure by September 20, 2024. These funds may supplement current projects or can have application toward new projects, including preventative maintenance for LPAs with an INDOT-Approved Asset Management Plan.

- **Construction Engineering:** The TIP Project Request Form lists Construction Engineering (CE) as a separate phase from Construction (CN). This will make funding administration easier for the MPO and INDOT as projects move through the process. Please prepare your project financial plans accordingly.
- **HSIP Project Priorities:** FHWA and INDOT require MPOs to prioritize low-cost, systemic HSIP projects for funding. There are currently twenty-five (25) project types listed by INDOT as eligible for HSIP funds under the low-cost, systemic categories.
- Public Meeting: The MPO anticipates hosting a virtual public meeting to gather input on the proposed FY 2022 2026 TIP. This meeting shall take place in June 2021. The MPO expects that LPA staff should participate in this meeting for discussions of their proposed projects.
 MPO staff will coordinate with the LPAs to determine the best date, time, and electronic platform for this virtual meeting. The MPO will not conduct in-person meetings given current CDC COVID-19 public health and safety guidelines.

Application Requirements

LPAs must submit the following (as applicable) for project funding consideration in the FY 2022 - 2026 TIP. All applications must have appropriate signatures and dates.

- TIP Project Request Form: All LPAs must this form all projects regardless of funding source. This includes any project that is in the current FY 2020 2024 TIP and that needs to carry forward into the new FY 2022 2026 TIP. This is an opportunity to update schedule and funding information for existing projects as well as to make sure they comply with the Construction Engineering (CE) phase requirements as noted above.
- TA (Transportation Alternatives) Application: Any project requesting TA funds must submit a TA Application in addition to the TIP Project Request Form. Please see the BMCMPO TA Guidelines for more information about supporting documentation that must accompany the TA Application.
- HSIP Low Cost/Systemic Project Application (INDOT): The purpose of local HSIP project
 funding is to deliver to road user's cost-effective countermeasures to hazards identified
 through data analysis as the greatest contributors to incapacitating injury or fatality
 producing crashes. Any project requesting HSIP funds for a low cost/systemic project must
 submit and INDOT HSIP Low Cost/Systemic Project Application in addition to the TIP Project
 Request Form. Eligible HSIP Systemic Projects include the following:
 - Conduct inventory of traffic signs and upgrade warning and regulatory signs to meet MUTCD retroreflectivity requirements
 - Improve the visibility of curves by upgrading curve warning signs and markings
 - Install vehicle activated advanced warning systems at rural, unsignalized intersections

- Install new pedestrian crosswalk warning signs, flashing beacons, or special pavement markings
- Install or upgrade pedestrian curb ramps and refuge areas at areas of high conflict between pedestrians and vehicular traffic
- Install pedestrian push button Countdown And Audible (APS) heads on traffic signals
- Make changes to yellow interval traffic signal timing or signal interconnect to improve safety
- o Upgrade traffic signals to a minimum of one signal head per travel lane
- o Install black backing plates with reflective border on all traffic signal heads
- Install UPS battery backup (emergency power) systems at traffic signal locations for continuous use during power outages
- Install emergency vehicle pre-emption systems at traffic signal locations to reduce response times and increase safety as the emergency vehicles pass through intersections
- Improve sight distance at intersections by installing slotted left turn lanes
- o Install or upgrade passive or new active warning devices at railroad crossings
- Install railroad pre-emption systems at signalized intersections that are within the influence area of crossing railroad trains
- o Install new centerline or edge line pavement markings on unmarked roadways
- o Install raised medians for access control at intersections and roadway segments
- Add centerline and/or edge line rumble stripes (pavement markings over the rumble) to rural roads
- Complete road diet projects at locations that can be accomplished through the use of signs and pavement markings (Not Applicable to pavement reconstruction or geometric modifications)
- Add FHWA recommended High Friction Surface Treatments (HFST) to spot locations
- Upgrade guardrail end treatments to current standards
- Install guardrails or median barriers at locations where none existed previously
- o Install median cable barrier systems on divided roads with grass medians
- o Remove or shield permanent roadside safety obstructions
- **HSIP Intersection Improvement:** Please see the Indiana Department of Transportation (INDOT) HSIP Guidelines for more information about the supporting documentation required in addition to the TIP Project Request Form.

Application Scoring

The MPO staff shall score new project applications consistent with the adopted *Complete Streets Policy* and report score results through Policy Committee, Technical Advisory Committee, and Citizens Advisory Committee meetings.



American Rescue Plan Becomes Law

• On March 11, President Joe Biden Signed the American Rescue Plan Act of 2021

The Bill Provides \$1.9 Trillion in Funding,
 Program Changes, and Tax Provisions to Aid the Nation's Response and Recovery from the Coronavirus Pandemic





Direct Payments to Individuals and Families

• Additional Direct Payments: \$1,400 Per Person

 Single filers with incomes up to \$75,000, head of household filers with incomes up to \$112,500, and joint filers with incomes up to \$150,000 will receive the full payment

 Direct payments completely phased out for single filers making \$80,000, head of household filers making \$120,000, and joint filers making \$160,000



Coronavirus Relief Fund (CRF)
Distribution: Overview

Total CRF Allocation: \$350 Billion

• This is new CRF funding for states, municipalities, counties, U.S. territories, and tribal governments

 Distributed in two tranches, with 50% being delivered no later than 60 days from date of enactment, and the remainder delivered no later than one year later

Purposes for This Funding:

COVID-19 response and addressing its economic effects

• Providing government services affected by a revenue reduction resulting from the pandemic

- Water and sewer infrastructure
- Broadband infrastructure

 Premium pay up to \$13 per hour in additional wages for workers performing essential work during the pandemic

 Deadline to Spend CRF Dollars: December 31, 2024





CRF Distribution: States

- CRF Funding Available to States and the District of Columbia: \$195.3 Billion
 - \$25.5 billion would be equally divided to provide each state a minimum of \$500 million.
 - The District of Columbia will receive \$1.25 billion to compensate for treatment under the CARES Act.
 - \$169 billion would be allocated based on the states' share of unemployed workers from October to December 2020.

 States can transfer funds to private nonprofit groups, public benefit corporations involved in passenger or cargo transportation, and special-purpose units of state or local governments





CRF Distribution: Counties

CRF Funding Available to Counties: \$65.1 Billion

• \$65.1 billion in direct federal aid to counties based on the county share of the U.S. population

 Counties that are Community Development Block Grant (CDBG) recipients (urban entitlement counties) will receive whichever is larger – the population-based share or the share under a modified CDBG allocation formula





CRF Distribution: Municipalities

CRF Funding Available to Municipalities: \$65.1 Billion

 With populations of at least 50,000: \$45.57 billion in direct federal aid for municipalities using a modified CDBG formula

 With populations below 50,000: \$19.53 billion based on each jurisdiction's percentage of the state's population, not exceeding 75 percent of its most recent budget as of January 27, 2020. This aid is distributed through the states





Stopping the Spread of the Virus

 Establishes a national COVID-19 vaccination program and improve the distribution of vaccinations: \$20 Billion

 Expands testing, contact tracing, and mitigation to stop the spread of COVID: \$51 Billion



Housing and Utility Assistance

HOME Investment Partnership Program: \$5 Billion

 Low-Income Home Energy Assistance Program (LIHEAP): \$4.5 Billion

 Low-Income Household Drinking Water and Wastewater Emergency Assistance Program: \$500 Million

Emergency Rental Assistance Program: \$21.6 Billion

• Housing Choice Vouchers: \$5 billion

Rural Housing: \$100 Million





Extending Unemployment Benefits

Federal Unemployment Benefit: \$300 Per Week

• Extended through September 6, 2021

 Exempts up to \$10,200 in unemployment benefits received in 2020 from federal income taxes for households making less than \$150,000

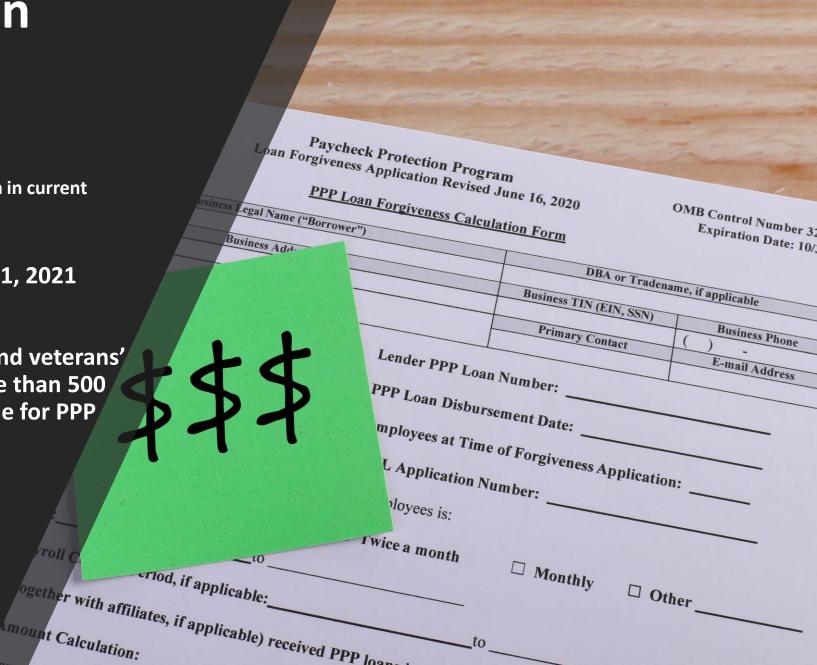
 Extends the Pandemic Unemployment Assistance (PUA) Program through September 6, 2021 and allows emergency unemployment relief for governmental entities and nonprofit organizations





Paycheck Protection Program (PPP)

- New PPP Allocation: \$7.25 Billion
 - This is in addition to half of the \$284 billion in current funding still available
- Current Application Deadline: March 31, 2021
- Makes larger 501(c)(3) organizations and veterans' organizations that do not employ more than 500 employees per physical location eligible for PPP funds





Revitalizing Small Businesses

Creates a \$28.66 Billion Restaurant Revitalization
 Fund

• \$5 billion set aside for smaller establishments with less than \$500,000 in 2019 annual revenue

 Applications from restaurants owned and operated by women, veterans, or socially and economically disadvantaged individuals will receive priority for first 21 days

Economic Injury Disaster Loan (EIDL) Program
 Emergency Grants: \$15 Billion

 Establishes Community Navigator Pilot Program to increase the awareness of and participation in COVID-19 relief programs for business owners currently lacking access





Investing in EDA and FEMA

- Provides \$3 billion to the Economic Development Administration (EDA) for economic adjustment assistance
 - 25 percent of funding is reserved for assistance to communities that have suffered economic injury as a result of job losses in the travel, tourism, or outdoor recreation sectors
- Federal Emergency Management Agency (FEMA)
 Disaster Relief Fund: \$50 Billion
- Additional FEMA Funding:
 - Emergency Food and Shelter Program: \$400 Million
 - Firefighter Grants: \$100 Million
 - Emergency Managers Performance Grants: \$100 Million
 - Staffing for Adequate Fire and Emergency Response (SAFER) Grants: \$200 Million





Supporting Public Transportation

Transit Agencies Funding: \$30.46 Billion

Provided through fiscal year 2024 at a 100% federal share
of all eligible recipients of transit formula grants for
operating expenses beginning January 20, 2020. This
includes payroll reimbursement, operating costs due to
lost revenue, and payment of leave for personnel laid off

Amtrak Allocation: \$1.7 Billion

Airport Improvement Program (AIP): \$8 Billion

> Available through FY 2024 through AIP formulas at a 100% federal share



Ensuring Food Security

Supplemental Nutrition Assistance Program (SNAP)

• Additional SNAP Administrative Funding: \$1.1 Billion

• Extends the 15% SNAP Benefit increase through September 30, 2021

• Special Supplemental Nutrition Program for Women, Infants, and Children (WIC):

• WIC Allocation: \$800 Million

 Temporarily boosts the value of WIC Cash Value Vouchers

 Extends Pandemic-EBT program (providing SNAP benefits to low-income children who have lost access to meals at school and child care due to the pandemic) through the summer months



Safely Re-Open Schools

Education Stabilization Fund: \$123 Billion

 Funding will go towards activities such as addressing learning loss, repairing ventilation systems, purchasing technology, implementing social distancing guidelines, purchasing PPE, and hiring staff

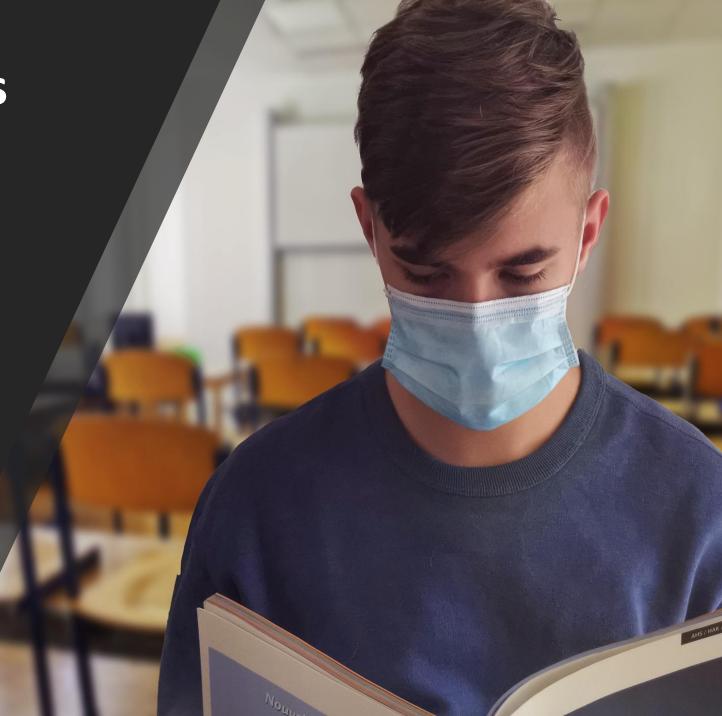
Funding to Make Up Lost Revenue for Institutions of Higher Education: \$40 Billion

• Head Start Emergency Funding: \$1 Billion

 Expanding Internet Connectivity to Students and Communities: \$7.1 Billion

 Funds will reimburse schools and libraries to purchase equipment such as hotspots, internet service, and computers on behalf of students and patrons





Supporting Working Families

Child Care and Development Block Grant:
 \$39 Billion

 Child and Dependent Care Tax Credit will be expanded in 2021, making it refundable and increasing the maximum rate by 50 percent

 Emergency Paid Leave and Paid Leave Tax Credit will be extended through September 30, 2021 and provides up to 12 Weeks of paid sick and family medical leave related to COVID-19

Temporary Assistance for Needy Families
 (TANF) Pandemic Emergency Fund: \$1 Billion





Serving Older Americans

Older Americans Act (OAA) Programs: \$1.4 billion

- \$750 million for senior nutrition programs
- \$460 million for home and community-based support services
- \$145 million in assistance for grandparents caring for grandchildren
- \$45 million for disease prevention
- \$10 million for long-term care ombudsman program
- OAA funding goes directly to Area Agencies on Aging
- \$188 Million for Elder Justice Act Programs in both fiscal year 2021 and 2022





Sources

American Rescue Plan Act of 2021 Bill Text:

https://www.congress.gov/bill/117th-congress/house-bill/1319/text

Fact Sheet from House Speaker Nancy Pelosi – Senate-Passed Version of H.R. 1319, The American Rescue Plan Act of 2021:


https://narc.org/wp-content/uploads/2021/03/Senate-Passed-American-Rescue-Plan-Act-of-2021-FINAL.pdf

National Conference of State Legislatures (NCSL) American Rescue Plan Act of 2021 Analysis: https://www.ncsl.org/ncsl-in-dc/publications-and-resources/american-rescue-plan-act-of-2021.aspx

National Association of Counties (NACo) Analysis of the American Rescue Plan Act: https://www.naco.org/resources/naco-analysis-american-rescue-plan-act







Final Unified Planning Work Program

Fiscal Years 2021 & 2022

Bloomington-Monroe County

Metropolitan Planning Organization

Policy Committee

Final Adoption

April 9, 2021

ACKNOWLEDGMENT & DISCLAIMER The preparation of this report has been financed in part through grants from the Federal Highway Administration and Federal Transit Administration, U.S. Department of Transportation, under the Metropolitan Planning Program, Section 104(f) of Title 23, U.S. Code. The contents of this report do not necessarily reflect the official views or policy of the U.S. Department of Transportation.

TABLE OF CONTENTS

| | | | | | - 1 | | | | | |
|---|---|----|---|---|-----|----|---|---|--------|---|
| ш | n | Ť. | r | n | М | 11 | C | п | \cap | n |
| | | | | | | | | | | |

| | Overv | iew | 3 | | | |
|----------------------------------|--------|---|----|--|--|--|
| | MPO (| Organization & Composition | 4 | | | |
| | Plann | ing Emphasis Areas | 5 | | | |
| FY 20 | 21-20 | 22 BMCMPO Budget | | | | |
| | Fund | Use by Matching Agency | 8 | | | |
| | Objec | t Class Budget by Funding Source | 9 | | | |
| Summary Budget by Funding Source | | | | | | |
| | Contro | act Service Agreements | 14 | | | |
| Work | Elem | ents | | | | |
| | 100 | Administration & Public Participation | 16 | | | |
| | 200 | Data Collection & Analysis | 22 | | | |
| | 300 | Short Range Planning & Management Systems | 26 | | | |
| | 400 | Long Range Planning | 35 | | | |
| | 500 | Transit & Active Transportation | 38 | | | |
| | 600 | Other Planning Initiatives & Special Projects | 44 | | | |
| Appe | ndices | 5 | | | | |
| | Α | BMCMPO Committee Membership | 48 | | | |
| | В | FY 2022 UPWP Cost Allocation Plan | 53 | | | |
| | С | Abbreviations | 55 | | | |
| | D | BMCMPO Metropolitan Planning Area Map | 57 | | | |
| | Ε | Planning Emphasis Areas | 59 | | | |
| | F | Transit Operator Local Match Assurance | 62 | | | |
| | G | Adoption Resolution & Approval Letter | 64 | | | |

Introduction

OVERVIEW

The Governor of the State of Indiana designated the City of Bloomington Plan Commission as the Metropolitan Planning Organization (MPO) for the Bloomington urbanized area in March 1982. The MPO is responsible for ensuring that the Bloomington urbanized area has a continuing, cooperative, and comprehensive (3-C) transportation planning process as mandated by Federal law. Federal certification of the 3-C planning process is a prerequisite for obtaining approval of any subsequent transportation improvement projects funded by the FHWA and/or FTA.

The Fixing America's Surface Transportation (FAST) Act (Pub. L. No. 114-94) signed into law on December 4, 2015, currently guides Federal transportation policy and programs related to MPOs. The FAST Act provides long-term funding certainty for surface transportation infrastructure planning and investment. Ten (10) national transportation planning factors that guide the programs and policies of all MPOs under current Federal legislation include:

- *Economic Vitality:* Support the economic vitality of the metropolitan area, especially by enabling global competitiveness, productivity, and efficiency;
- Safety: Increase the safety of the transportation system for motorized and non-motorized users:
- *Security:* Increase the security of the transportation system for motorized and non-motorized users;
- *Mobility:* Increase accessibility and mobility of people and freight;
- *Environment:* Protect and enhance the environment, promote energy conservation, improve the quality of life, and promote consistency between transportation improvements and State and local planned growth and economic development patterns;
- *System Integration:* Enhance the integration and connectivity of the transportation system across and between modes for people and freight;
- System Management: Promote efficient system management and operation;
- System Preservation: Emphasize the preservation of the existing transportation system;
- System Resiliency and Reliability: Improve the transportation system and reduce or mitigate storm water impacts of surface transportation; and
- Travel and Tourism: Increase travel and tourism.

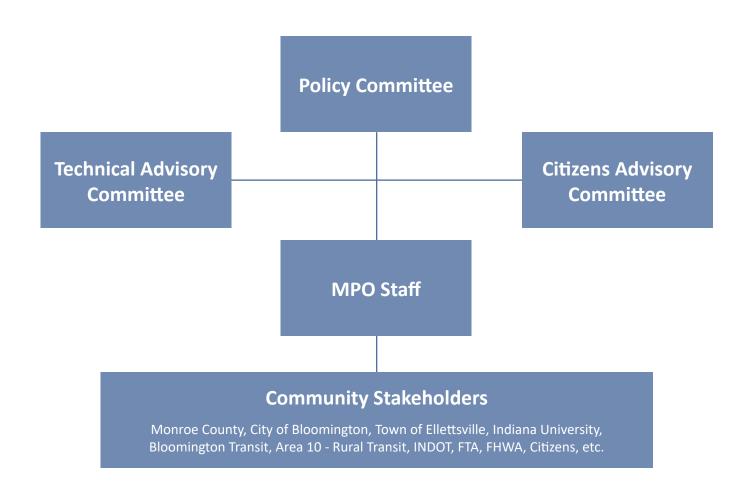
One of the requirements of the urban transportation planning process for an MPO involves the development of a Unified Planning Work Program (UPWP) that describes all planning activities anticipated in the urbanized area over the programming years, and documents the work performed with Federal planning funds. This FY 2022 UPWP satisfies the Bloomington-Monroe County Metropolitan Planning Organization (BMCMPO) work program requirement for Fiscal Year 2022 (July 1, 2021 to June 30, 2022).

BMCMPO ORGANIZATION & COMPOSITION

The Bloomington-Monroe County Metropolitan Planning Organization (BMCMPO) consists of a three-part intergovernmental steering committee with the City of Bloomington Plan Commission as the contracting entity, and the City of Bloomington Planning Department as the lead staff agency.

The three-part intergovernmental steering committee consists of a Policy Committee (PC) which acts as the decision-making body for the MPO, a Technical Advisory Committee (TAC), and a Citizens Advisory Committee (CAC). This arrangement provides for close communication between key policy/decision makers, the representative technical planning staffs, and citizen representatives. Appendix A illustrates the representative BMCMPO committee membership.

The MPO Staff maintains close working relationships with Monroe County, the City of Bloomington, and the Town of Ellettsville departments and agencies, the Bloomington Public Transportation Corporation, Indiana University, Monroe County and Richland Bean Blossom Community School Corporations, the Indiana Department of Transportation (INDOT), the Federal Highway Administration (FHWA), the Federal Transit Administration (FTA), and all citizens.



PLANNING EMPHASIS AREAS

The Federal Highway Administration (FHWA), the Federal Transit Administration (FTA), and the Indiana Department of Transportation (INDOT) annually issue a set of Planning Emphasis Areas (PEAs) to Indiana MPOs in addition to the general planning factors discussed previously. The Indiana Division Office of Federal Highway Administration (FHWA) and Federal Transit Administration Region V (FTA) annual Planning Emphasis Areas (PEAs) for the BMCMPO FY 2022 UPWP are as follows:

- Pedestrian Safety
- Resiliency
- Metropolitan Planning Area & Urban Area Boundaries
- Human Service Coordinated Transportation Plan
- Micromobility.

These PEAs prioritize key tasks and policies for implementation by MPOs in their Unified Planning Work Programs. The fulfillment of these tasks and policies implement the provisions of Fixing America's Surface Transportation Act (FAST Act). The following paragraphs detail the BMCMPO FY 2022 UPWP Planning Emphasis Area elements.

Pedestrian Safety

Pedestrian Safety has been highlighted by FHWA recently due to a national/state increase in pedestrian fatalities far out pacing the increase in overall traffic fatalities over the past decade (44% increase for pedestrian fatalities vs. 9% increase for all fatalities). While only one city in Indiana has been designated a pedestrian/bicycle focus city by FHWA, all metropolitan areas would benefit from an emphasis on addressing pedestrian safety in their plans. Eighty-one percent of all pedestrian fatalities occur in urban settings (2018 data). The focus on the Indiana State Police reported data, analyses of these data, programming improvements ("hot spot" and systemic), and constructing projects will ultimately save lives and prevent serious injuries to the most vulnerable users of our transportation system. The BMCMPO will rely upon https://safety.fhwa. dot.gov/ped_bike/ped_focus/docs/fhwasa17050.pdf for a Pedestrian Safety Plan. The BMCMPO will address this PEA through Element 202 of the FY 2022 UPWP.

Resiliency

Resiliency is one of the ten planning factors identified within the Fixing America's Surface Transportation Act (FAST Act) defined as "the ability to anticipate, prepare for, and adapt to changing conditions and withstand, respond to, and recover rapidly from disruptions." INDOT and Indiana MPOs must ensure that resiliency is considered in the transportation planning process. The FAST Act makes reducing the vulnerability of the existing transportation infrastructure to

natural disasters a part of the Metropolitan Transportation Plan (MTP). The FAST Act also adds the requirement for MPOs to coordinate with officials responsible for natural disaster risk reductions when developing the MTP and TIP. FHWA anticipates issuing a new guidebook on this subject. The following U.S. Department of Transportation link provides additional information: https://www.fhwa.dot.gov/environment/sustainability/resilience/. The BMCMPO will address this PEA through Work Element 401 of the FY 2022 UPWP.

Metropolitan Planning Area & Urban Area Boundaries

The BMCMPO and INDOT shall work jointly to address Metropolitan Planning Area and Urbanized Area Boundary adjustments from the 2020 Census data for the fulfillment of this PEA. The BMCMPO, in cooperation with INDOT and the FHWA shall review the proposed boundaries and make any necessary local adjustments. The BMCMPO shall additionally review the boundaries to ensure MPO planning program standards and consistency. The BMCMPO will address this PEA through Element 101 of the FY 2022 UPWP.

Human Service Coordinated Transportation Plan

As part of the Human Service Coordinated Transportation Plan (HSCTP) review or update, the FHWA/FTA Team recommends review of the Coordinated Council on Access and Mobility (CCAM) tools, particularly the inventory of federal programs that fund transportation. FHWA/FTA further encourage partnerships with other Federal agencies as there are matching opportunities available to allow for 100% federal support of transit projects. The FTA-funded National Center for Mobility Management (NCMM) can help identify CCAM partners, explore cooperative funding and match programs, and address technical assistance needs. Contact your NCMM regional liaison. The BMCMPO will address this PEA through Element 602 of the FY 2022 UPWP.

Micromobility

In furtherance of efforts relating the Americans with Disabilities Act compliance and the growing use of micromobility modes and their potential impacts on the pedestrian environment, MPOs, advocacy groups and government partners are encouraged continue to coordinate through the E-Scooter/ADA Committee as coordinated by the statewide MPO Council. The BMCMPO will address this PEA through Element 104 of the FY 2022 UPWP.

FY 2021-2022 BMCMPO Budget

FUND USE BY MATCHING AGENCY

The table below summarizes FY 2021-2022 funding allocations based on the agency using FY 2022 funds. The totals in the MPO column represent BMCMPO staff time spent per work element, including fringe and indirect costs. The Bloomington Transit and Consultant columns identify funds set aside for consultant services, purchase of equipment, and other direct MPO expenses separate from staff costs. The Contract Service Agreement (CSA) column shows funds identified for use by partner agencies through Contract Service Agreements. Later sections of the BMCMPO UPWP further identify cost breakdowns of each work element.

| V | Vork Element | MPO Staff | ВТ | Cons/Supp | CSA | Total |
|-----|----------------------|-------------------------|---------|-----------|----------|-----------|
| 100 | Administration & Pu | ublic Participation | | | | |
| | FY 2021 | \$125,593 | \$0 | \$5,600 | \$0 | \$131,193 |
| | FY 2022 | \$162,630 | \$0 | \$1,750 | \$0 | \$164,380 |
| 200 | Data Collection & A | nalysis | | | | |
| | FY 2021 | \$19,100 | \$0 | \$29,465 | \$7,000 | \$55,565 |
| | FY 2022 | \$25,759 | \$0 | \$4,400 | \$13,000 | \$43,159 |
| 300 | Short Range Plannir | ng & Management Sys | tems | | | |
| | FY 2021 | \$62,097 | \$0 | \$0 | \$27,000 | \$89,097 |
| | FY 2022 | \$69,091 | \$0 | \$0 | \$26,000 | \$95,091 |
| 400 | Long Range Plannin | g | | | | |
| | FY 2021 | \$52,858 | \$0 | \$1,500 | \$0 | \$54,358 |
| | FY 2022 | \$11,441 | \$0 | \$1,500 | \$0 | \$12,941 |
| 500 | Transit & Active Tra | nsportation | | | | |
| | FY 2021 | \$7,704 | \$4,000 | \$1,500 | \$0 | \$13,204 |
| | FY 2022 | \$10,406 | \$4,000 | \$284 | \$0 | \$14,690 |
| 600 | Other Planning Initi | atives & Special Projec | cts | | | |
| | FY 2021 | \$10,213 | \$0 | \$0 | \$0 | \$10,213 |
| | FY 2022 | \$11,096 | \$0 | \$0 | \$0 | \$11,096 |
| | TOTAL | | | | | |
| | FY 2021 | \$277,566 | \$4,000 | \$38,065 | \$34,000 | \$353,631 |
| | FY 2022 | \$290,423 | \$4,000 | \$7,934 | \$39,000 | \$341,357 |
| | TOTAL | \$567,989 | \$8,000 | \$45,999 | \$73,000 | \$694,988 |

OBJECT CLASS BUDGET BY FUNDING SOURCE

The Object Class Budget table shown below summarizes FY 2021-2022 UPWP funding allocations by object class and funding source using FY 2022 funds. Fringe and Indirect expenses for FY 2022 are calculated rates found in the approved FY 2022 Cost Allocation Plan. Funding allocations for BMCMPO staff, Bloomington Transit, Consultants/Other, and Contract Service Agreements (CSAs) illustrate underlying object class budgeted expenses. Please refer to the individual work element sections later in this document for further details on each category.

| Object Class | Federal | Local | Total |
|-----------------------------|-----------|-----------|-----------|
| Direct Chargeable Salary | | | |
| FY 2021 | \$88,896 | \$22,249 | \$111,245 |
| FY 2022 | \$86,752 | \$21,688 | \$108,440 |
| Fringe Expenses | | | |
| FY 2021 | \$74,320 | \$18,580 | \$92,900 |
| FY 2022 | \$80,428 | \$20,107 | \$100,534 |
| Indirect Expenses | | | |
| FY 2021 | \$58,737 | \$14,684 | \$73,421 |
| FY 2022 | \$65,159 | \$16,290 | \$81,449 |
| Bloomington Transit | | | |
| FY 2021 | \$3,200 | \$800 | \$4,000 |
| FY 2022 | \$3,200 | \$800 | \$4,000 |
| Consultants/Supplies | | | |
| FY 2021 | \$30,452 | \$7,613 | \$38,065 |
| FY 2022 | \$6,347 | \$1,587 | \$7,934 |
| Contract Service Agreements | | | |
| FY 2021 | \$27,200 | \$6,800 | \$34,000 |
| FY 2022 | \$31,200 | \$7,800 | \$39,000 |
| TOTAL | | | |
| FY 2021 | \$282,905 | \$70,726 | \$353,631 |
| FY 2022 | \$273,086 | \$68,271 | \$341,357 |
| TOTAL | \$555,991 | \$138,997 | \$694,988 |

SUMMARY BUDGET BY FUNDING SOURCE

The table below summarizes the FY 2021-2022 budget for each of the work elements in the Unified Planning Work Program with elemental federal funding/local match splits highlights using allocated FY 2022 funds. As illustrated in this summary table, the FY 2021 and 2022 funding allocations fall within the total available funding noted previously. At present (April 2021), BMCMPO FY 2020 UPWP Purchase Order #0020021893 has an unexpended federal fund balance exceeding \$55,000.00. The BMCMPO shall therefore allocate \$50,000.00 from this unexpended FY 2020 Purchase Order federal fund balance to FY 2022 UPWP Work Element 503 for the *Bloomington Transit Alternative Fuels and Infrastructure Assessment Study* as noted in the Summary Budget by Funding Source table found on page 13 of this document.

| | Work Element | Federal | Local | Total |
|-----|--------------------------------------|------------|-----------|-----------|
| 100 | Administration & Public Participatio | n | | |
| | FY 2021 | \$104,955 | \$26,239 | \$131,934 |
| | FY 2022 | \$131,504 | \$32,876 | \$164,380 |
| 200 | Data Collection & Analysis | | | |
| | FY 2021 | \$44,452 | \$11,113 | \$55,565 |
| | FY 2022 | \$34,527 | \$8,632 | \$43,159 |
| 300 | Short Range Planning & Managemer | nt Systems | | |
| | FY 2021 | \$71,277 | \$17,819 | \$89,097 |
| | FY 2022 | \$76,073 | \$19,018 | \$95,091 |
| 400 | Long Range Planning | | | |
| | FY 2021 | \$43,487 | \$10,872 | \$54,358 |
| | FY 2022 | \$10,353 | \$2,588 | \$12,941 |
| 500 | Transit & Active Transportation | | | |
| | FY 2021 | \$10,563 | \$2,641 | \$13,204 |
| | FY 2022 | \$11,752 | \$2,938 | \$14,690 |
| 600 | Other Planning Initiatives & Special | Projects | | |
| | FY 2021 | \$8,171 | \$2,043 | \$10,213 |
| | FY 2022 | \$8,877 | \$2,219 | \$11,096 |
| | TOTAL | | | |
| | FY 2021 | \$282,905 | \$70,726 | \$353,631 |
| | FY 2022 | \$273,086 | \$68,271 | \$341,357 |
| | TOTAL | \$555,991 | \$138,997 | \$694,988 |

FUND USE BY MATCHING AGENCY (Includes Use of FY 2020 Unexpended Purchase Order Funds for Bloomington Transit Study)

The table below summarizes FY 2021-2022 funding allocations based on the agency using programmed FY 2022 and unexpended FY 2020 funds.

| ٧ | Vork Element | MPO Staff | BT* | Cons/Supp | CSA | Total |
|-----|----------------------|------------------------|-------------------------|----------------------|-----------------------|-------------|
| 100 | Administration & Pu | ublic Participation | | | | |
| | FY 2021 | \$125,593 | \$0 | \$5,600 | \$0 | \$131,193 |
| | FY 2022 | \$162,630 | \$0 | \$1,750 | \$0 | \$164,380 |
| 200 | Data Collection & A | nalysis | | | | |
| | FY 2021 | \$19,100 | \$0 | \$29,465 | \$7,000 | \$55,565 |
| | FY 2022 | \$25,759 | \$0 | \$4,400 | \$13,000 | \$43,159 |
| 300 | Short Range Plannin | ng & Management Sys | tems | | | |
| | FY 2021 | \$62,097 | \$0 | \$0 | \$27,000 | \$89,097 |
| | FY 2022 | \$69,091 | \$0 | \$0 | \$26,000 | \$95,091 |
| 400 | Long Range Plannin | g | | | | |
| | FY 2021 | \$52,858 | \$0 | \$1,500 | \$0 | \$54,358 |
| | FY 2022 | \$11,441 | \$0 | \$1,500 | \$0 | \$12,941 |
| 500 | Transit & Active Tra | nsportatio (*FY 2022 1 | Total Includes use of F | / 2020 Unexpended Po | urchase Order Funds o | f \$62,500) |
| | FY 2021 | \$7,704 | \$4,000 | \$1,500 | \$0 | \$13,204 |
| | FY 2022* | \$10,406 | \$66,500 | \$284 | \$0 | \$77,190 |
| 600 | Other Planning Initi | atives & Special Proje | cts | | | |
| | FY 2021 | \$10,213 | \$0 | \$0 | \$0 | \$10,213 |
| | FY 2022 | \$11,096 | \$0 | \$0 | \$0 | \$11,096 |
| | TOTAL | | | | | |
| | FY 2021 | \$277,566 | \$4,000 | \$38,065 | \$34,000 | \$353,631 |
| | FY 2022 | \$290,423 | \$66,500 | \$7,934 | \$39,000 | \$403,857 |
| | TOTAL | \$567,989 | \$70,500 | \$45,999 | \$73,000 | \$757,488 |

OBJECT CLASS BUDGET BY FUNDING SOURCE (Includes Use of FY 2020 Unexpended Purchase Order Funds for Bloomington Transit Study)

The Object Class Budget table shown below summarizes FY 2021-2022 UPWP funding allocations by object class and funding source. Fringe and Indirect expenses for FY 2022 are calculated rates found in the approved FY 2022 Cost Allocation Plan. Funding allocations for BMCMPO staff, Bloomington Transit, Consultants/ Other, and Contract Service Agreements (CSAs) illustrate underlying object class budgeted expenses. Please refer to the individual work element sections later in this document for further details on each category.

| Object Class | Federal | Local | Total |
|-------------------------------------|------------------------|---------------------|--------------|
| Direct Chargeable Salary | | | |
| FY 2021 | \$88,896 | \$22,249 | \$111,245 |
| FY 2022 | \$86,752 | \$21,688 | \$108,440 |
| Fringe Expenses | | | |
| FY 2021 | \$74,320 | \$18,580 | \$92,900 |
| FY 2022 | \$80,428 | \$20,106 | \$100,534 |
| Indirect Expenses | | | |
| FY 2021 | \$58,737 | \$14,684 | \$73,421 |
| FY 2022 | \$65,159 | \$16,290 | \$81,449 |
| Bloomington Transit (*FY 2022 Total | Includes use of FY 202 | 20 Unexpended Funds | of \$62,500) |
| FY 2021 | \$3,200 | \$800 | \$4,000 |
| FY 2022 | \$53,200 | \$13,300 | \$66,500 |
| Consultants/Supplies | | | |
| FY 2021 | \$30,452 | \$7,613 | \$38,065 |
| FY 2022 | \$6,347 | \$1,587 | \$7,934 |
| Contract Service Agreements | | | |
| FY 2021 | \$27,200 | \$6,800 | \$34,000 |
| FY 2022 | \$31,200 | \$7,800 | \$39,000 |
| TOTAL | | | |
| FY 2021 | \$282,905 | \$70,726 | \$353,631 |
| FY 2022 | \$323,086 | \$80,771 | \$403,857 |
| TOTAL | \$605,991 | \$151,497 | \$757,488 |

SUMMARY BUDGET BY FUNDING SOURCE (Includes Use of FY 2020 Unexpended Purchase Order Funds for Bloomington Transit Study)

The table below summarizes FY 2021-2022 funding allocations based on the agency using programmed FY 2022 and unexpended FY 2020 funds.

| | Work Element | Federal | Local | Total |
|-----|---------------------------------------|--------------------|--------------------|-------------------|
| 100 | Administration & Public Participatio | n | | |
| | FY 2021 | \$104,955 | \$26,239 | \$131,934 |
| | FY 2022 | \$131,504 | \$32,876 | \$164,380 |
| 200 | Data Collection & Analysis | | | |
| | FY 2021 | \$44,452 | \$11,113 | \$55,565 |
| | FY 2022 | \$34,527 | \$8,632 | \$43,159 |
| 300 | Short Range Planning & Managemer | nt Systems | | |
| | FY 2021 | \$71,277 | \$17,819 | \$89,097 |
| | FY 2022 | \$76,073 | \$19,018 | \$95,091 |
| 400 | Long Range Planning | | | |
| | FY 2021 | \$43,487 | \$10,872 | \$54,358 |
| | FY 2022 | \$10,353 | \$2,588 | \$12,941 |
| 500 | Transit & Active Transportation (*Inc | cludes FY 2020 Une | xpended P.O. Funds | in FY 2022 Total) |
| | FY 2021 | \$10,563 | \$2,641 | \$13,204 |
| | FY 2022 | \$61,752 | \$15,438 | \$77,190 |
| 600 | Other Planning Initiatives & Special | Projects | | |
| | FY 2021 | \$8,171 | \$2,043 | \$10,213 |
| | FY 2022 | \$8,877 | \$2,219 | \$11,096 |
| | TOTAL | | | |
| | FY 2021 | \$282,905 | \$70,726 | \$353,631 |
| | FY 2022 | \$323,086 | \$80,771 | \$403,857 |
| | TOTAL | \$605,991 | \$151,497 | \$757,488 |

CONTRACT SERVICE AGREEMENTS

The Bloomington-Monroe County Metropolitan Planning Organization (BMCMPO) enters into annual Contract Service Agreements (CSAs) with the Monroe County Highway Department, the Town of Ellettsville, and the City of Bloomington Public Works Department in order to assist with the completion of specific UPWP work elements. The BMCMPO will additionally employ a CSA with the new City of Bloomington Engineering Department for traffic volume counting services.

Each CSA provides a mechanism of coordination thereby avoiding the duplication of transportation planning services. Each CSA will follow the scope of work detailed within this Unified Planning Work Program and will have approval by the BMCMPO Policy Committee. Each non-MPO government entity entering into a CSA with the BMCMPO is responsible for all "up-front" costs detailed within a CSA. The table below summarizes the funding allocated to CSAs for each local agency within the BMCMPO urbanized area boundary.

| Agency | Federal | Local | Total | | |
|---|-----------|----------|----------|--|--|
| City of Bloomington - Public Works Department | | | | | |
| FY 2021 | \$8,800 | \$2,200 | \$11,000 | | |
| FY 2022 | \$8,800 | \$2,200 | \$11,000 | | |
| City of Bloomington - Engineering Do | epartment | | | | |
| FY 2021 | N/A | N/A | N/A | | |
| FY 2022 | \$8,000 | \$2,000 | \$10,000 | | |
| Monroe County Highway Departmen | nt | | | | |
| FY 2021 | \$8,800 | \$2,200 | \$11,000 | | |
| FY 2022 | \$8,800 | \$2,200 | \$11,000 | | |
| Town of Ellettsville | | | | | |
| FY 2021 | \$9,600 | \$2,400 | \$12,000 | | |
| FY 2022 | \$5,600 | \$1,400 | \$7,000 | | |
| TOTAL | | | | | |
| FY 2021 | \$27,200 | \$6,800 | \$34,000 | | |
| FY 2022 | \$31,200 | \$7,800 | \$39,000 | | |
| TOTAL | \$58,400 | \$14,600 | \$73,000 | | |

Work Elements

ADMINISTRATION & PUBLIC PARTICIPATION

100

COMMITTEES

See Appendix A for a list of BMCMPO Committees.

101 Intergovernmental Coordination

The BMCMPO staff will administer the MPO Policy Committee, the MPO Technical Advisory Committee, the Citizens Advisory Committee, and other routine MPO activities. Meetings of the MPO Committees generally occur on a monthly basis. Activities that occur in association with these committees include the preparation of information packets for each meeting, clerical support activities, and documentation of such meetings. All meetings are open to attendance by the public.

The fourteen (14) Metropolitan Planning Organizations in the State of Indiana have a statewide MPO association, known as the Indiana MPO Council that meets monthly to discuss and act on matters of mutual interest. The monthly meetings provide an opportunity for the MPOs to coordinate their transportation planning activities and to work collectively with INDOT and FHWA. The BMCMPO staff will attend and/or participate in these meetings to represent the interests of BMCMPO on the State and Federal levels.

Every four years, each MPO must undergo a certification review by the Federal Highway Administration. The last BMCMPO certification review completed in May 2016. The BMCMPO has a scheduled certification review at the beginning of FY 2022 in July 2021.

- MPO Staff to conduct up to ten (10) Policy Committee meetings per fiscal year. [Estimated Completion: Monthly]
- MPO Staff to conduct up to ten (10) Technical Advisory Committee meetings per fiscal year. [Estimated Completion: Monthly]
- MPO Staff to conduct up to ten (10) Citizens Advisory Committee meetings per fiscal year. [Estimated Completion: Monthly]
- MPO Staff to attend up to twelve (12) MPO Council monthly meetings per fiscal year. [Estimated Completion: Monthly]
- MPO Staff to participate in Federal MPO Certification Review. [Estimated Completion: As Required]
- MPO staff and INDOT shall jointly and cooperatively address 2020
 Census data Metropolitan Planning Area and Urban Area boundary
 adjustments with reviews of proposed boundaries and make any
 necessary local adjustments. The MPO shall additionally review the
 boundaries to ensure MPO planning program standards and consistency.
 [Estimated Completion: Q4/FY22]

102 **Unified Planning Work Program (UPWP)**

The development and administration of a Unified Planning Work Program (UPWP) is a requirement of the metropolitan transportation planning process. The UPWP describes all planning activities anticipated in the BMCMPO study area over two (2) Fiscal Years and documents anticipated end products with financial support from Federal planning and local matching funds. This element also includes the preparation of a Cost Allocation Plan/Indirect Cost Proposal that determines BMCMPO staff billing rates.

MPO Staff will administer the FHWA and FTA planning grants associated with the FY 2021-2022 UPWP. The staff shall prepare and provide quarterly progress reports, billing statements, and the financial status of the FY 2021-2022 UPWP to the Policy Committee and to the member agencies for the measurement of MPO activity progress pursuant to the completion of the UPWP.

Responsible Agency and End Products

- MPO Staff to develop amendment(s) to FY 2022 Unified Planning Work Program. [Estimated Completion: Q1/FY22 through Q3/FY22]
- MPO Staff to develop FY 2022 UPWP. [Estimated Completion: Q4/ FY21]
- MPO Staff to develop the FY 2023 Cost Allocation Plan as part of the FY 2022-2023 UPWP. [Estimated Completion: Q3/FY22]
- MPO Staff to prepare and submit the FY 2021 Annual Completion Report to INDOT. [Estimated Completion: Q1/FY22]
- MPO Staff to prepare and submit the FY 2022 Annual Completion Report to INDOT. [Estimated Completion: Q1/FY23]
- MPO Staff to prepare and submit the FY 2022-2022 Self Certification Review Statement to INDOT/FHWA/FTA representatives. [Estimated Completion: Q4/FY22, with TIP]
- MPO Staff to prepare and submit eight (8) quarterly progress reports to INDOT for review. [Estimated Completion: FY22 Quarterly]
- MPO Staff to prepare and submit eight (8) quarterly billing statements to INDOT for reimbursement. [Estimated Completion: FY22 Quarterly]

COST **ALLOCATION**

See Appendix B for further details.

103 Staff Training and Education

The ongoing development of MPO staff expertise will occur through attendance and participation in transportation related courses, seminars, and conferences, as well as the purchase of educational/reference materials, professional periodical subscriptions, and technical software training. These educational tools are essential for the professional development of all MPO staff and to enhance local knowledge of regional and national best practices in transportation planning.

- MPO Staff to attend the annual Indiana MPO Conference in a virtual format. [Estimated Completion: Q1/FY 2022]
- MPO Staff to attend the annual Purdue Road School and/or other
 educational conference opportunities including (but not limited to)
 webinars, classes, and/or conferences and utilize educational materials
 for professional development from national associations such as the
 American Planning Association, the Association of Pedestrian and
 Bicycle Professionals, the Urban Land Institute, and Institute of
 Transportation Engineers. [Estimated Completion: Ongoing]
- MPO Staff to renew professional membership dues to the American Planning Association and other relevant professional organizations. As part of its business practices, the BMCMPO will verify that expenditures are compliant with the requirements of 2 CFR 200.403-405 Factors Affecting Allowability of Cost. [Estimated Completion: Ongoing]

104 **Public Outreach**

The BMCMPO will continue to review and update the Public Participation Plan (PPP), procedures required by 23 CFR 450.210 and 450.316, and processes to (1) ensure that all community members potentially affected by a transportation decision are invited to engage in the decision making process, and (2) ensure continuous and equitable public engagement in the transportation planning and decision making process.

The BMCMPO staff will post meeting notices, agendas, minutes and MPO documents on-line and in hard copy for access by interested citizens. Staff will assist the CAC with recruitment materials, such as a brochure and letter to local organizations, to provide diverse representation among CAC participants.

Staff will maintain the MPO web site (a subsection of the City of Bloomington web site) as a key point of public engagement. Citizens, businesses, and other community members can access and download reports, data, updates, and other information related to the functions of the MPO, in addition to the traditional forms of correspondence that are available. Staff will continue to explore new methods of communication, such as social media, in order to enhance public engagement with the MPO.

- MPO Staff to post MPO Committee agendas, minutes, and MPO documents on-line. [Estimated Completion: Ongoing]
- MPO Staff to implement all procedures required to ensure compliance with the MPO's Public Participation Process. [Estimated Completion: Ongoing]
- MPO Staff to ensure proper public posting of MPO meeting agendas and proposed plans and documents, including printing of legal notices for public comment periods in the local newspaper. [Estimated Completion: Ongoing]
- MPO Staff to further efforts relating the Americans with Disabilities Act (ADA) compliance and the growing use of micromobility modes, including their potential impacts on the pedestrian environment through the E-Scooter/ADA Committee as coordinated by the statewide MPO Council consistent with community guidelines (https://bloomington. in.gov/transportation/scooters). [Estimated Completion: Ongoing]
- MPO Staff to coordinate with INDOT and ensure new strategies and tools (e.g., social media and virtual public involvement tools), are incorporated into public participation plans and procedures, and that plans include documented evaluation of progress toward plan goals. [Estimated Completion: Ongoing]

Work Element 100 Budget

| | Task | FY 2021 | FY 2022 | Total |
|-----|----------------------------|-----------|-----------|-----------|
| 101 | Intergovernmental Coor | dination | | |
| | Federal Share | \$53,179 | \$59,201 | \$112,380 |
| | Local Share | \$13,295 | \$14,800 | \$28,095 |
| | Total | \$66,474 | \$74,001 | \$140,475 |
| 102 | Unified Planning Work P | Program | | |
| | Federal Share | \$18,944 | \$40,172 | \$59,116 |
| | Local Share | \$4,736 | \$10,043 | \$14,779 |
| | Total | \$23,680 | \$50,215 | \$75,895 |
| 103 | Staff Training & Education | on | | |
| | Federal Share | \$16,145 | \$14,410 | \$30,555 |
| | Local Share | \$4,036 | \$3,603 | \$7,639 |
| | Total | \$20,181 | \$18,013 | \$38,194 |
| 104 | Public Outreach | | | |
| | Federal Share | \$16,687 | \$17,721 | \$34,408 |
| | Local Share | \$4,172 | \$4,430 | \$8,602 |
| | Total | \$20,859 | \$22,1521 | \$43,010 |
| | TOTAL FEDERAL SHARE | \$104,955 | \$131,504 | \$236,459 |
| | TOTAL LOCAL SHARE | \$26,239 | \$32,876 | \$59,115 |
| | TOTAL | \$131,194 | \$164,380 | \$295,574 |

Work Elements

DATA COLLECTION & ANALYSIS

200

201 Traffic Volume Counting

The MPO staff, in conjunction the Town of Ellettsville and the City of Bloomington Engineering Department, will conduct vehicular volume counts within the Metropolitan Planning Area (MPA) for arterial and collector streets/roads on a rotational cycle that will provide complete coverage of the MPO's functionally classified roadway network.

The BMCMPO will additionally complete special counts upon the request of local entities to assist with engineering alternatives analysis and design decisions (e.g., traffic control warrant studies, traffic calming requests, safety examinations, development petition reviews, corridor studies, etc.). The BMCMPO will conduct traffic volume link and segment counts throughout the urbanized area on a rotating basis of once every three (3) years, or as requested.

The traffic volume sampling program data will support INDOT's HPMS data collection efforts continuously refining link volumes, capacities, and speeds for calibration of the BMCMPO travel demand forecast model. The BMCMPO will purchase new counting equipment, software and supplies including but not limited to battery replacements, a portable traffic analyzer, replacement tubing, nails, padlocks, and other related materials as necessary for the maintenance and capital replacement of traffic counting equipment.

- MPO staff to perform approximately 150 coverage counts on behalf of the City of Bloomington Planning & Transportation Department and Monroe County Highway Department. [Estimated Completion: Annually]
- Town of Ellettsville staff to perform approximately 80 coverage counts. [Estimated Completion: Annually]
- MPO Staff to perform one-third of the required HPMS traffic counts for INDOT. [Estimated Completion: Annually]
- MPO staff to purchase traffic and/or bicycle & pedestrian counting equipment, software (purchase and/or licenses renewals) and supplies to support annual traffic counting program needs. [Estimated Completion: As Needed]
- MPO staff shall purchase annual software licenses for Adobe Software and GIS Software. [Estimated Completion: Annually]
- City of Bloomington, Engineering Department, to maintain traffic coverage counts, HPMS counts, and seasonal bike/ped counts with the provision of quarterly status reports to the BMCMPO under a CSA. [Estimated Completion: Ongoing, Annually]

202 Annual Crash Report

The BMCMPO produces an Annual Crash Report identifying hazardous intersections and corridors within the MPO study area and associated causal factors contributing to aggregate crash data. The analysis of crash data allows local jurisdictions to undertake roadway safety improvements and to establish longitudinal measures of effectiveness for the evaluation of alternative actions over time. The Annual Crash Report additionally assists the BMCMPO with the identification of project locations that may have Highway Safety Improvement Program (HSIP) and/or Road Safety Audit (RSA) eligibility. The staff shall further assist with development of Local Road Safety Plans (LRSPs) and Traffic Incident Management (TIM) within the BMCMPO area.

- MPO Staff to produce the Calendar Years 2017-2020 Crash Report. [Estimated Completion: Q4/FY21]
- MPO Staff to produce the Calendar Years 2018-2021 Crash Report.
 [Estimated Completion: Q4/FY22]
- MPO Staff to renew MS2 TCLS (Traffic Crash) Pro Plus License software, TCLS Annual Support, and data migration reader for ARIES crash data and subsequent Crash Reports. [Estimated Completion: Q4/ FY21 and Q4/FY22]
- MPO Staff to assist local agencies in developing Local Road Safety Plans (LRSPs) as a tool for reducing roadway fatalities and serious injuries. [Estimated Completion: Annually As Needed]
- MPO Staff will consider Traffic Incident Management (TIM) activities supporting multiple planning factors related to safety, mobility freight movement, air quality and transportation system reliability. [Estimated Completion: Annually As Needed]
- MPO Staff renewal of MS2 TCLS (Traffic Crash) Pro Plus License software, TCLS Annual Support, and data migration reader for ARIES crash data and subsequent Crash Reports. [Estimated Completion: Q4/ FY21 and Q4/FY22]
- MPO Staff to focus on the pedestrian crash data, analyses of data, programming improvements ("hot spot" and systemic), and constructing projects relying upon https://safety.fhwa.dot.gov/ped_bike/ped_focus/docs/fhwasa17050.pdf for a Pedestrian Safety Plan. [Estimated Completion: Q4/FY22]
- MPO Staff will initiate research and formulation of a "Vision Zero" policy for adoption by the Policy Committee consistent with the stated goals of the 2045 Metropolitan Transportation Plan. [Estimated Completion: Q4/FY22]

Work Element 200 Budget

| | Task | FY 2021 | FY 2022 | Total |
|-----|-------------------------|----------|----------|----------|
| 201 | Traffic Volume Counting | | | |
| | Federal Share | \$37,053 | \$17,002 | \$54,055 |
| | Local Share | \$9,263 | \$4,251 | \$13,514 |
| | Total | \$46,317 | \$21,253 | \$67,570 |
| 202 | Annual Crash Report | | | |
| | Federal Share | \$7,399 | \$17,525 | \$24,924 |
| | Local Share | \$1,850 | \$4,381 | \$4,561 |
| | Total | \$9,249 | \$21,906 | \$31,155 |
| | TOTAL FEDERAL SHARE | \$44,452 | \$34,527 | \$78,979 |
| | TOTAL LOCAL SHARE | \$11,113 | \$8,632 | \$19,745 |
| | TOTAL | \$55,565 | \$43,159 | \$98,724 |

Work Elements

SHORT RANGE PLANNING & MANAGEMENT SYSTEMS

300

301 Transportation Improvement Program (TIP)

The development and maintenance of a Transportation Improvement Program (TIP) is a Federal requirement for MPOs that intend to implement projects with Federal funds. All Federal-aid projects must be included in the TIP, and the adopted program of projects must have "fiscally constraint" for inclusion within the Indiana Statewide Transportation Improvement Program (INSTIP) prepared by the Indiana Department of Transportation (INDOT). The BMCMPO will coordinate with its LPAs to develop and administer a valid TIP on an ongoing basis. This includes processing required amendments, managing a Quarterly Project Tracking program, assisting LPAs with Red Flag Investigations, and other activities as outlined below. The BMCMPO will work with INDOT and the LPAs to develop best practices for project scheduling and cost estimation.

- MPO Staff to administer the FY 2020 2024 TIP through coordination with LPAs and INDOT, management of the Change Order Policy, and processing of TIP amendments as needed. [Estimated Completion: Ongoing]
- MPO Staff to assist LPAs with development of Red Flag Investigations for new transportation projects for addition to the TIP. [Estimated Completion: Ongoing]
- MPO Staff to administer the Quarterly Project Tracking Program for local projects in the TIP, including quarterly meetings with LPAs, design consultants, INDOT and FHWA. [Estimated Completion: Quarterly]
- MPO Staff to produce the Fiscal Year 2021 Annual List of Obligated Projects. [Estimated Completion: Q1/FY22]
- MPO Staff to attend County/City projects team meetings for interagency coordination and participation. [Estimated Completion: Monthly]
- MPO Staff, in concert with Local Public Agencies, will review the adopted Complete Streets Policy for the Fiscal Year 2020-2024 Transportation Improvement Program. [Estimated Completion: Annually]

302 **Highway Safety Improvement Program (HSIP)**

The BMCMPO has an established local Highway Safety Improvement Program (HSIP) in compliance with FAST Act legislation and INDOT/FHWA directives. Going forward, the BMCMPO staff will administer procedures whereby appropriate projects solicited from LPAs and HSIP funding awards will depend upon project compliance with HSIP selection criteria. The MPO will encourage LPAs to implement low-cost systemic improvements to treat the factors contributing to severe crashes in the community. Opportunities will also seek the programming of HSIP funds for Road Safety Audits and other INDOT/FHWA approved planning purposes.

Responsible Agency and End Product

MPO Staff to administer the FY 2020-2024 HSIP funding. [Estimated Completion: Q4/FY21 and Q4/FY22, As Needed]

FY 2022 PEA

See Appendix E for detailed requirements.

303 Transportation Alternatives (TA)

The Bloomington-Monroe County MPO has an established local Transportation Alternatives Program (TA) in compliance with FAST Act legislation and INDOT/FHWA directives. With the adoption of the new FAST Act legislation, program revisions will reflect the new Transportation Alternatives (TA). The BMCMPO staff will administer procedures for the solicitation and funding of LPA projects in compliance with TA selection criteria.

Responsible Agency and End Product

• MPO Staff to administer the FY 2020-2024 TA funding. [Estimated Completion: Q4/FY21 and Q4/FY22, As Needed]

304 **Infrastructure Management Systems**

The BMCMPO has historically supported the efforts of its LPAs to establish and maintain robust asset management systems using Contract Service Agreements (CSAs). The City of Bloomington, Monroe County, and the Town of Ellettsville regularly collect asset condition data for infrastructure components such as pavement, signs, and street markings, and manage it using an appropriate software package. This methodology allows the respective jurisdictions to develop long term management plans for their infrastructure assets. These asset management systems will undergo continuous updating to ensure maintenance of data, quality and conditions.

Anticipated Adoption Date: April 9, 2021

- City of Bloomington Public Works Department to maintain Five-Year Pavement Management Plan and provide quarterly status reports to the BMCMPO under a CSA. [Estimated Completion: Ongoing, Annually]
- Monroe County Highway Department to maintain Five-Year Pavement Management Plan and provide quarterly status reports to the BMCMPO under a CSA. [Estimated Completion: Ongoing, Annually]
- Town of Ellettsville Street Department to maintain Five-Year Pavement Management Plan and provide quarterly status reports to the BMCMPO under a CSA. [Estimated Completion: Ongoing, Annually]

305 ITS Architecture Maintenance

Intelligent Transportation Systems (ITS) use a number of technologies, including information processing and communications to achieve transportation network operating efficiencies. ITS allows the Bloomington-Monroe County Urban Area to improve safety, reduce congestion, improve mobility, enhance economic productivity, and save public investment dollars without negatively affecting the environment. The Bloomington-Monroe County MPO completed its Regional ITS Architecture in 2008. Administrative modifications to the ITS Architecture are warranted when an LPA wishes to include a new technology into a transportation project. Updates and revisions as needed shall ensure that the Architecture remains current and accounts for changes and improvements in the transportation network. Staff will also assist local entities with the implementation of ITS projects as detailed in the ITS Architecture.

Responsible Agency and End Product

• MPO Staff to maintain the established Intelligent Transportation Systems (ITS) architecture. [Estimated Completion: As Needed]

306 Performance Measures

Fixing America's Surface Transportation Act (FAST) Act signed into law on December 4, 2015, along with its predecessor, Moving Ahead for Progress in the 21st Century Act (MAP-21), establishes new requirements for performance management to ensure the most efficient investment of Federal transportation funds. States will invest resources in projects to achieve individual targets that collectively will make progress toward the national goals.

The national performance goals for Federal Highway programs include:

- Safety to achieve a significant reduction in traffic fatalities and serious injuries on all public roads.
- Infrastructure Condition To maintain the highway infrastructure asset system in a state of good repair.
- Congestion Reduction To achieve a significant reduction in congestion on the National Highway System (NHS).
- System Reliability To improve the efficiency of the surface transportation system.
- Freight Movement and Economic Vitality To improve the national freight network, strengthen the ability of rural communities to access national and international trade markets, and support regional economic development.
- Environmental Sustainability To enhance the performance of the transportation system while protecting and enhancing the natural environment.
- Reduced Project Delivery Delays To reduce project costs, promote jobs and the economy, and expedite the movement of people and goods by accelerating project completion through eliminating delays in the project development and delivery process, including reducing regulatory burdens and improving agencies' work practices.

The Federal Highway Administration (FHWA) and Federal Transit Administration (FTA) transportation planning issued rules on the statewide and metropolitan transportation planning processes reflect the use of a performance-based approach to decision-making in support of national goals. These processes must document in writing how the Metropolitan Planning Organizations (MPOs), Indiana Department of Transportation (INDOT) and providers of public transportation shall jointly agree to cooperatively develop and share information related to transportation performance data, the selection of performance targets, the reporting of performance to be used in tracking progress toward attainment of critical outcomes for the region of the MPO (see 23 CFR 450.306(d)) and the collection of data for the INDOT asset management plan for the National Highway System specified in 23 CFR 450.314(h).

FY 2022 PEA

See Appendix E for detailed requirements.

The Federal Transit Administration (FTA) additionally has performance measures for Transit Asset Management with published and effective final regulations. FHWA has performance measures and final regulations published for Safety, Bridge and Pavement Conditions, Congestion Reduction and System Reliability.

INDOT along with the MPOs and FHWA will continue to identify Performance Targets for each Performance Measure. Once Performance Targets are established, the Transportation Improvement Program (TIP) and Statewide Transportation Improvement Program (STIP) modifications will reflect this information. Data collection and analysis evaluations shall determine the success of established targets.

For FHWA and FTA to approve any TIP amendments after May 27, 2018, the INDOT, MPOs and Public Transit Operators must reflect this information and describe how projects in the TIP/STIP, to the maximum extent practicable, achieve the Federally required performance targets identified in the Statewide and Metropolitan Transportation Plans, linking investment priorities to these performance targets.

Responsible Agency and End Product

 MPO Staff and the MPO Policy Committee shall support and adopt Performance Measures developed by INDOT in accordance with Federal Rules. [Estimated Completion: Q4/FY21 and Q4/FY22.]

300

SHORT RANGE PLANNING & MANAGEMENT SYSTEMS

Work Element 300 Budget

Anticipated Adoption Date: April 9, 2021

| | Task | FY 2021 | FY 2022 | Total |
|-----|----------------------------|--------------|----------|-----------|
| 301 | Transportation Improvem | ent Program | | |
| | Federal Share | \$41,558 | \$45,502 | \$87,060 |
| | Local Share | \$10,389 | \$11,375 | \$21,764 |
| | Total | \$51,947 | \$56,877 | \$108,824 |
| 302 | Highway Safety Improvem | nent Program | | |
| | Federal Share | \$2,011 | \$2,202 | \$4,213 |
| | Local Share | \$503 | \$550 | \$1,053 |
| | Total | \$2,514 | \$2,752 | \$5,266 |
| 303 | Transportation Alternative | es Program | | |
| | Federal Share | \$2,011 | \$2,202 | \$4,213 |
| | Local Share | \$503 | \$550 | \$1,053 |
| | Total | \$2,514 | \$2,752 | \$5,266 |
| 304 | Infrastructure Manageme | nt Systems | | |
| | Federal Share | \$21,600 | \$20,800 | \$42,400 |
| | Local Share | \$5,400 | \$5,200 | \$10,600 |
| | Total | \$27,000 | \$26,000 | \$53,000 |
| 305 | ITS Architecture Maintena | ince | | |
| | Federal Share | \$804 | \$1,761 | \$2,565 |
| | Local Share | \$201 | \$440 | \$641 |
| | Total | \$1,005 | \$2,201 | \$3,206 |
| 306 | Performance Measures | | | |
| | Federal Share | \$3,294 | \$3,606 | \$6,900 |
| | Local Share | \$823 | \$902 | \$1,725 |
| | Total | \$4,117 | \$4,508 | \$8,625 |
| | TOTAL FEDERAL SHARE | \$71,278 | \$76,073 | \$147,351 |
| | TOTAL LOCAL SHARE | \$17,819 | \$19,017 | \$36,836 |
| | TOTAL | \$89,097 | \$95,090 | \$184,187 |

Work Elements

LONG RANGE PLANNING

400

LONG RANGE PLANNING

FY 2022 PEA

See Appendix E for detailed requirements.

401 2045 Metropolitan Transportation Plan (MTP)

Federal requirements mandate that the Metropolitan Transportation Plan (MTP) shall maintain a minimum twenty-year time horizon. The BMCMPO staff initiated a non-technical 2045 Metropolitan Transportation Plan (2045 MTP) update process in January 2020 (FY 2020) and achieved formal Policy Committee adoption in October 2020 (FY 2021). The 2045 Metropolitan Transportation Plan includes extensive metropolitan planning area public outreach opinion data as the singular significant component of the plan's nontechnical development. The 2045 MTP encompasses a multi-modal assessment of future transportation needs, financial forecasts, travel demand model scenarios, transportation planning requirements, performance measures, plan development & public involvement methodology, travel demand model documentation, an environmental justice assessment, air quality and climate change scientific assessments, potential projects within the specified twenty-five year time horizon with reliant upon high-level cost estimates, a glossary of terms, and 2045 Metropolitan Transportation Plan Record of Public Comments addressed under the Draft Plan. Topical focus areas of the 2045 Metropolitan Transportation Plan include the COVID-19 pandemic, a concomitant pandemic-induced economic collapse, social and racial justice equity challenges, and the immediate threats of climate change on human health, the economy, the natural environment, and the built environment.

The current BMCMPO Travel Demand Model (TDM) requires TransCAD modeling software and an annual software license renewal fee for software support and periodic upgrades.

- MPO Staff to review Transportation System Policy Priorities (Safety, Vision Zero, Maintaining Existing Facilities, Climate Resilience, Economic Resilience, Healthy Outcomes, Air Quality, Electric Vehicle Charging Stations, Public Transportation for Environmental Quality, Public Transportation Electric Fleet Conversion, and Carpooling/Bicycle/ Scooters/Shared Vehicles for Environmental Quality for developing 2045 Metropolitan Transportation Plan amendments. [Estimated Completion: Annually]
- MPO to pay annual TransCAD license support and activiation renewal fees. [Estimated Completion: Annually]



Anticipated Adoption Date: April 9, 2021

| | Task | FY 2021 | FY 2022 | Total |
|-------------------|-------------------------|-----------------|----------|----------|
| 401 | 2045 Metropolitan Trans | sportation Plan | | |
| | Federal Share | \$43,487 | \$10,353 | \$53,840 |
| | Local Share | \$10,872 | \$2,588 | \$13,460 |
| | Total | \$54,358 | \$12,941 | \$67.299 |
| | TOTAL FEDERAL SHARE | \$43,487 | \$10,353 | \$53,840 |
| TOTAL LOCAL SHARE | | \$10,872 | \$2,588 | \$13,460 |
| TOTAL | | \$54,358 | \$12,941 | \$67,299 |

Work Elements

TRANSIT & ACTIVE TRANSPORTATION

500

501 Bicycle & Pedestrian Coordination

The BMCMPO staff in conjunction with the Bloomington Bicycle and Pedestrian Safety Commission (BBPSC) will continue to build upon safety/awareness efforts that will promote and encourage bicycle and pedestrian activities as viable modes of transportation. One MPO staff member is a certified instructor of bicycle safety curricula developed by the League of American Bicyclists. The MPO will utilize this skill set to host bicycle skills and safety training seminars that are open to the public. Educational outreach activities may include structured classes developed by the League of American Bicyclists or may be informal presentations to target populations on the subject of bicycle and pedestrian safety.

Staff will assist the BBPSC in reviewing local development proposals for bicycle and pedestrian issues, and will develop policy recommendations for education and safety programs for bicyclists and pedestrians.

- MPO Staff will attend regular monthly meetings of both County and City of Bloomington Bicycle and Pedestrian Safety Commissions, including the formal business meetings and the interim work sessions. [Estimated Completion: Monthly]
- MPO Staff will conduct bicycle and pedestrian outreach, education, workshops, and other events such as, but not limited to, League of American Bicyclists training programs, informational booths at special events, and presentations to targeted groups. [Estimated Completion: Ongoing, As Needed]



Bicycle and pedestrian data collection is an important component of the overall data collection and analysis program for the MPO. Collecting this data aids LPAs in developing and prioritizing projects and programs that enhance the quality of these transportation modes. The MPO will conduct counts to determine usage of bicycle and pedestrian facilities within the MPO area in order to assist LPAs in this effort.

Anticipated Adoption Date: April 9, 2021

- MPO Staff to conduct seven-day seasonal baseline counts (spring, summer, and fall) on multi-use trails and bike lane facilities to establish baseline data for bicycle and pedestrian volume counts. [Estimated Completion: Q4/FY21, Q4/FY22]
- MPO Staff to report on the results of the seasonal coverage counts conducted under Element 502(A). [Estimated Completion: Q4/FY21, Q4/ FY22]
- MPO Staff will work in collaboration with INDOT to identify best practice opportunities for improved mid-block pedestrian crossings recognizing the State of Indiana's identification as a "Focus State". [Estimated Completion: Ongoing, As Needed]

503 Bloomington Transit Alternative Fuels and Infrastructure Assessment

Bloomington Transit shall explore the use of alternative fuels and optimal future directions with respect to powering its transit bus fleet. Battery electric technology is rapidly emerging and maturing as a technology choice for transit fleets. Compressed natural gas is a reliable, proven, mature technology widely used in public transit fleets for several decades. Both technologies require significant up-front infrastructure investments for Bloomington Transit as well as physical space. Both technologies offer different environmental benefits and come with different investment requirements.

Responsible Agency and End Products

• Bloomington Transit shall undertake a transit alternative fuels and infrastructure assessment study to compare and contrast different technologies and the potential derived cost benefits. The transit alternative fuels and infrastructure assessment study will necessitate a contract engagement of a qualified consulting firm with experience in helping transit systems identify and assess the challenges each technology brings, and provide Bloomington Transit with a conceptual roadmap that policymakers can use to make important decisions. [Estimated Completion: Q4/FY22]

504 Transit Ridership Counts

Bloomington Transit conducts annual transit ridership counts for all of its routes and services. This information aids in establishing annual passenger mile estimates for mass transit, in identifying facilities that are under or over utilized, and in the prioritization of capital improvements. The counts follow FTA guidelines which describe the methodology to estimate annual passenger miles based on data from a sample of randomly selected bus trips for Bloomington Transit fixed route and demand response service (i.e., statistically stratified random sample methodology).

- Bloomington Transit to collect operating data required for estimates of annual passenger miles. [Estimated Completion: Annually]
- Bloomington Transit to report annual passenger mile data estimates for Bloomington Transit fixed route and demand response service.
 [Estimated Completion: Annually]

Work Element 500 Budget

| | Task | FY 2021 | FY 2022 | Total | | |
|-----|-----------------------------------|-----------------------|----------------------|--------------------|--|--|
| 501 | Bicycle & Pedestrian Coordination | | | | | |
| | Federal Share | \$4,627 | \$4,879 | \$9,506 | | |
| | Local Share | \$1,157 | \$1,220 | \$2,377 | | |
| | Total | \$5,784 | \$6,099 | \$11,883 | | |
| 502 | Bicycle & Pedestrian Cou | nts | | | | |
| | Federal Share | \$2,736 | \$3,673 | \$6,409 | | |
| | Local Share | \$684 | \$918 | \$1,602 | | |
| | Total | \$3,420 | \$4,591 | \$8,011 | | |
| 503 | Transit Studies (*Note: U | sing Only FY 2020 Une | expended Purchase Or | der Balance Funds) | | |
| | Federal Share | \$0 | \$50,000 | \$50,000 | | |
| | Local Share | \$0 | \$12,500 | \$12,500 | | |
| | Total | \$0 | \$62,500 | \$62,500 | | |
| 504 | Transit Ridership Counts | | | | | |
| | Federal Share | \$3,200 | \$3,200 | \$6,400 | | |
| | Local Share | \$800 | \$800 | \$1,600 | | |
| | Total | \$4,000 | \$4,000 | \$8,000 | | |
| | TOTAL FEDERAL SHARE | \$10,563 | \$61,752 | \$72,315 | | |
| | TOTAL LOCAL SHARE | \$2,641 | \$15,438 | \$18,079 | | |
| | TOTAL | \$13,204 | \$77,190 | \$90,394 | | |

Work Elements

600

OTHER PLANNING INITIATIVES & SPECIAL PROJECTS

FY 2022 PEA

See Appendix E for detailed requirements.

601 **Title VI Plans**

MPOs must ensure that jurisdictional local public agencies (LPAs) with projects in the Transportation Improvement Program (TIP) have complied with Title VI nondiscrimination requirements. MPOs should survey local governments to determine if they have a current Title VI Plan that identifies a person responsible for Title VI, Notification of Nondiscrimination, a complaint process and steps used to collect and evaluate data on the impacts of the LPA's programs and projects. The MPO should provide technical assistance to LPAs that do not have such plans in place. MPOs must monitor Title VI status going forward and move toward limiting funding to those entities not meeting their requirements as Federal-aid recipients.

Responsible Agency and End Product

MPO Staff to assist LPAs in complying with Title VI as part of Transportation Improvement Program (TIP) development process and in the development of Title VI Plans as needed. [Estimated Completion: Q4/FY22]

602 Coordinated Human Services Public Transit Plan

SAFETEA-LU created new funding opportunities for public transportation programs, including the Jobs Access Reverse Commute (JARC) program and the New Freedom program. At present, eligible activities are elements of the 5307 Urban Formula Grant Program and continue under the FAST Act. Certain eligibilities were additionally included in the 5310 Enhanced Mobility of Seniors and Individuals with Disabilities grant program. In order for local transit operators to use these funding sources, any proposed project funding must have inclusion in a locally developed Coordinated Human Services Public Transit Plan, which the MPO originally completed in 2007, updated in 2012, and updated again in FY2021, thereby expanding the list of eligible transportation providers, the identification of new transportation needs in the community, and new strategies for addressing those needs. The MPO staff will continue to assist local transportation providers with the implementation of key projects outlined in the local plan in Fiscal Year 2022.

The FHWA/FTA recommends a FY2022 review of the Coordinated Council on Access and Mobility (CCAM) tools, particularly the inventory of federal programs that fund transportation. FHWA/FTA further encourage partnerships with other Federal agencies as there are matching opportunities available to allow for 100% federal support of transit projects. The FTA-funded National Center for Mobility Management (NCMM) can help identify CCAM partners, explore cooperative funding and match programs, and address technical assistance needs.

Responsible Agency and End Product

- MPO staff to identify transportation connectivity gaps in access to
 essential services, performance measures & analytical methods for
 assessing system connectivity to essential services for identifying gaps
 and possible solutions including traditionally underserved populations
 from recent route optimization studies. [Estimated Completion: Q4/
 FY22]
- MPO Staff to assist local transit and human services providers with the implementation of projects specified in the Coordinated Human Services Public Transit Plan. [Estimated Completion: Q4/FY22]
- MPO Staff to review Coordinated Council on Access and Mobility (CCAM) tools, inventory federal transportation funding program opportunities, and contact the NCMM regional liaison for coordinated assistance. [Estimated Completion: Q1/FY22]

Work Element 600 Budget

Anticipated Adoption Date: April 9, 2021

| | Task | FY 2021 | FY 2022 | Total |
|-----|--|------------|------------|----------|
| 601 | Title VI Plans | | | |
| | Federal Share | \$8,171 | \$8,877 | \$17,048 |
| | Local Share | \$2,043 | \$2,219 | \$4,262 |
| | Total | \$10,214 | \$11,096 | \$21,310 |
| 602 | Coordinated Human Services Public Transit Plan | | | |
| | Federal Share | \$0 | \$0 | \$0 |
| | Local Share | \$0 | \$0 | \$0 |
| | Total | \$0 | \$0 | \$0 |
| 603 | Special Studies | | | |
| | Federal Share | \$0 | \$0 | \$0 |
| | Local Share | \$0 | \$0 | \$0 |
| | Total | \$0 | \$0 | \$0 |
| | TOTAL FEDERAL SHARE | \$8,171 | \$8,877 | \$17,048 |
| | TOTAL LOCAL SHARE | \$2,043 | \$2,219 | \$4,262 |
| | TOTAL | \$10,214 | \$11,096 | \$21,310 |

Appendix A

BMCMPO COMMITTEE MEMBERSHIP

BMCMPO COMMITTEE MEMBERSHIP

Policy Committee

| Member | Title | Representing |
|-----------------------------|---|---|
| Lisa Ridge, Chair | Director of Public Works | Monroe County |
| Sarah Ryterband, Vice Chair | Chair, Citizens Advisory Committee | Citizens Advisory Committee |
| Jason Banach | Director of Real Estate | Indiana University |
| Alexandria Burns | Transportation Program Specialist, Region 5 | Region 5 FTA (non-voting) |
| Steve Volan | Common Council Member | City of Bloomington |
| Penny Githens | County Commissioner | Monroe County |
| John Hamilton | Mayor | City of Bloomington |
| Jillian Kinzie | Plan Commission Member | City of Bloomington |
| Tony McClellan | Deputy Commissioner | INDOT Seymour District |
| Kent McDaniel | Board of Directors Member | Bloomington Public Transportation Corporation |
| Pam Samples | Town Council Member (Designee) | Town of Ellettsville |
| Jermaine R. Hannon | Division Administrator | Federal Highway Administration (non-voting) |
| Margaret Clements | Plan Commission Member | Monroe County |
| Adam Wason | Director of Public Works | City of Bloomington |
| Kate Wiltz | County Council Member | Monroe County |



BMCMPO COMMITTEE MEMBERSHIP (cont.)

Technical Advisory Committee

| Member | Title | Representing |
|-------------------------------|---|--|
| Lew May, Chair | General Manager | Bloomington Transit |
| Paul Satterly, PE, Vice Chair | Monroe County Highway Engineer | Monroe County |
| Vacant | GIS Coordinator | Monroe County |
| Vacant | Director of Building Operations | Monroe County Community School Corp. |
| Tim Street | Director of Operations, Parks Department | City of Bloomington |
| Jane Fleig | Assistant Engineer, Utilities Department | City of Bloomington |
| Laura Haley | GIS Coordinator | City of Bloomington |
| Brian Jones | Project Manager, Transit | Indiana Department of Transportation |
| Carlos Laverty | Executive Director, Monroe County Airport | Monroe County |
| Audrey Myers | Transportation Director | Richland-Bean Blossom Community School Corp. |
| Chris Myers | Executive Director | Area 10 - Rural Transit |
| Brian Noojin | Director, Campus Bus Service | Indiana University |
| Emmanuel Nsonwu | Transportation Planner/MPO Liaison | Indiana Department of Transportation |
| Scott Robinson, AICP | Director, Planning & Transportation Dept. | City of Bloomington |
| Matt Rhoads, PE | Highway Design Engineer | Indiana Department of Transportation - Seymour |
| Catherine Smith | Auditor | Monroe County |
| Danny Stalcup | Street Commissioner, Street Department | Town of Ellettsville |
| Erica Tait | Community Planner, Indiana Division | Federal Highway Administration (non-voting) |
| Kevin Tolloty | Director, Planning Department | Town of Ellettsville |
| Jeff Underwood | Controller | City of Bloomington |
| Joe VanDeventer | Director of Street Operations | City of Bloomington |
| David Walter | Vice Chair, Citizens Advisory Committee | Citizens Advisory Committee (non-voting) |
| Larry Wilson | Director, Planning Department | Monroe County |
| Kelli Witmer | Director, Parks & Recreation Department | Monroe County |
| Angelica Salgado | Community Planner, Region 5 | Federal Transit Administration (non-voting) |
| Andrew Cibor, PE, PTOE | City Engineer | City of Bloomington |

BMCMPO COMMITTEE MEMBERSHIP (cont.)

Citizens Advisory Committee

| Member | Representing |
|--------------------------|--------------------------------------|
| Sarah Ryterband, Chair | Citizen |
| David Walter, Vice Chair | Sixth & Ritter Neighborhood |
| Paul Ash | McDoel Gardens Neighborhood |
| Mary Jane Hall | Bloomington Board of Realtors |
| John Kennedy | Council of Neighborhood Associations |
| Mary Ann Williams | Citizen |
| | |



BMCMPO COMMITTEE (cont.)

Metropolitan Planning Organization Staff

| Name | Position |
|---------------------------|----------------------------------|
| Beth Rosenbarger, AICP | Planning Services Manager |
| Pat Martin | Senior Transportation Planner |
| Ryan Clemens | Transportation Planner |
| Mallory Rickbeil | Bicycle & Pedestrian Coordinator |
| Seyedamir Kaboli Farshchi | Long Range Planner |
| Darla Frost | Administrative Assistant |

Appendix B

FY 2022 UPWP COST ALLOCATION PLAN

FY 2022 UPWP COST ALLOCATION PLAN LETTER



INDIANA DEPARTMENT OF TRANSPORTATION

100 North Senate Avenue Room N955 Indianapolis, Indiana 46204

PHONE: (317) 232-5485 FAX: (317) 232-1499 Eric Holcomb, Governor Joe McGuinness, Commissioner

January 29, 2021

Pat Martin, Senior Transportation Planner Bloomington/Monroe County Metropolitan Planning Organization City of Bloomington Planning and Transportation Department P. O Box 100 Bloomington, IN 47402

Dear Mr. Martin.

INDOT has reviewed the FY 2022 Cost Allocation Plan presented by Bloomington MPO for the period of July 1, 2021 through June 30, 2022.

In accordance 2 CFR 200.331, the Indiana Department of Transportation (INDOT), acting as the pass-through entity for the Federal Highway Administration (FHWA) approved the following indirect and fringe rates which will be monitored with respect to your Unified Planning Work Program Grant. Please include a copy of this letter in your UPWP for future reference. Should the indirect rates change during the FY 2022 grant period, please provide the revised information for re-approval and inclusion of the new rate letter as modification/inclusion in your UPWP Appendix. The approved rates are as follows:

Fringe 92.71%

Indirect 75.11%

Please feel free to contact me if you have any questions or concerns regarding these rates.

Emmanuel I. Nsonwu

Transportation Planner

Technical Planning & Programming Division

Indiana Department of Transportation

CC: E. Tait

R. Nunnally J. Mitchell

File

www.in.gov/dot/ An Equal Opportunity Employer



Appendix C

ABBREVIATIONS

Abbreviations

3-C Continuing, Comprehensive, and Cooperative Planning Process

ADA Americans with Disabilities Act

BBPSC Bloomington Bicycle and Pedestrian Safety Commission

BMCMPO Bloomington-Monroe County Metropolitan Planning Organization

BT Bloomington Transit

CAC Citizens Advisory Committee

COVID-19 An infectious disease caused by a newly discovered coronavirus

EJ Environmental Justice

FAST Fixing America's Surface Transportation Act

FHWA Federal Highway Administration
FTA Federal Transit Administration

FY Indiana State Fiscal Year (July 1 through June 30)

GIS Geographic Information Systems

HPMS Highway Performance Monitoring SystemHSIP Highway Safety Improvement ProgramINDOT Indiana Department of Transportation

INSTIP/STIP Indiana State Transportation Improvement Program

ITS Intelligent Transportation System

IU Indiana UniversityLPA Local Public Agency

MAP-21 Moving Ahead for Progress in the 21st Century

MCCSC Monroe County Community School Corporation

MPA Metropolitan Planning Area

MPO Metropolitan Planning OrganizationMTP Metropolitan Transportation Plan

PC Policy Committee

PDP Program Development Process
PL Metropolitan Planning Funds

STBG Surface Transportation Block Grant
TAP Transportation Alternatives Program

TAC Technical Advisory Committee

TIP Transportation Improvement Program

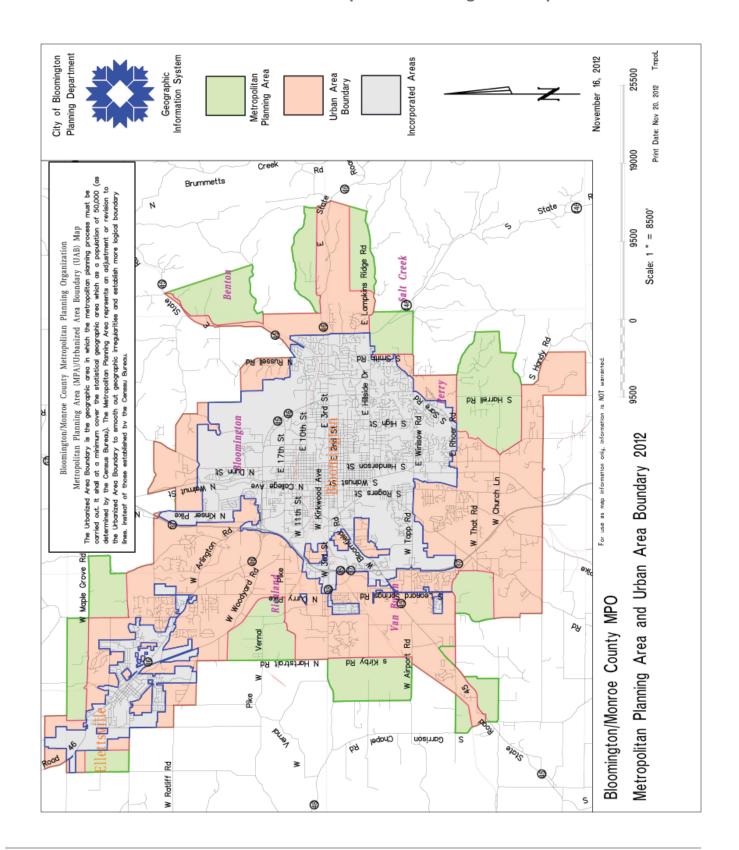
UPWP Unified Planning Work Program

VMT Vehicle Miles of Travel

Appendix D

BMCMPO METROPOLITAN PLANNING AREA MAP

BMCMPO Metropolitan Planning Area Map



Appendix E

FHWA/FTA FY 2022 PLANNING EMPHASIS AREAS

Planning Emphasis Areas



U.S. Department of Transportation 200 West Adams St., Suite 320 Chicago, IL 60606-5253

Federal Transit Administration Federal Highway Administration Indiana Division 575 N. Pennsylvania St., Rm 254 Indianapolis, IN 46204-1576

December 16, 2020

In Reply Refer To: HAD-IN

Dear Indiana MPO Directors and INDOT:

The Indiana Division Office of Federal Highway Administration (FHWA) and Federal Transit Administration Region V (FTA) are issuing its annual planning emphasis areas (PEAs) for incorporation into the FY 2022 Unified Planning Work Programs, Statement of Works and the Statewide Planning & Research Part 1 program. They are:

- Pedestrian Safety
- Resiliency
- Metropolitan Planning Area & Urbanized Area Boundaries
- Human Service Coordinated Transportation Plan
- Micromobility

Pedestrian Safety has been highlighted by FHWA recently due to the acknowledgement of the increase in pedestrian fatalities far out pacing the increase in overall traffic fatalities over the past decade (44% increase for ped fatals vs. 9% increase for all fatals). While only one city in Indiana has been designated a pedestrian/bicycle focus city by FHWA, all metropolitan areas would benefit from an emphasis on addressing pedestrian safety in their plans. Eighty-one percent of all pedestrian fatalities occur in urban settings (2018 data). The focus on getting a good handle on the data, data analysis, programming improvements (hot spot and systemic), and constructing projects will ultimately save lives and prevent serious injuries to the most vulnerable users of our transportation system. Here is a resource on how to develop a pedestrian safety action plan: https://safety.fhwa.dot.gov/ped_bike/ped_focus/docs/fhwasa17050.pdf.

Resiliency is one of the ten planning factors per Fixing America's Surface Transportation Act (FAST Act). It is defined as the ability to anticipate, prepare for, and adapt to changing conditions and withstand, respond to, and recover rapidly from disruptions. INDOT and the MPOs need to ensure resiliency is being considered in the transportation planning process. FAST Act makes reducing the vulnerability of the existing transportation infrastructure to natural disasters a part of the metropolitan transportation plan. It also adds the requirement for MPOs to coordinate with officials responsible for natural disaster risk reductions when developing the MTP and TIP. FHWA anticipates issuing a new guidebook on this subject. In the meantime, please refer to this link for additional information:

https://www.fhwa.dot.gov/environment/sustainability/resilience/

INDOT and the MPOs should work together to prepare updates to the Metropolitan Planning Area Boundaries as well as any adjusted Urbanized Area Boundaries as a result of the 2020 Census.

As part of the Human Service Coordinated Transportation Plan (HSCTP) review or update, the Federal Team recommends review of the Coordinated Council on Access and Mobility (CCAM) tools, particularly the inventory of federal programs that fund transportation. We encourage partnerships with other Federal agencies as there are matching opportunities available to allow for 100% federal support of transit projects. The FTA-funded National Center for Mobility Management (NCMM) can help identify CCAM partners, explore cooperative funding and match programs, and address technical assistance needs. Contact your NCMM regional liaison.

In furtherance of efforts relating the Americans with Disabilities Act compliance and the growing use of micromobility modes and their potential impacts on the pedestrian environment, MPOs, advocacy groups and government partners are encouraged continue to coordinate through the E-Scooter/ADA Committee as coordinated by the statewide MPO Council.

Should you have any questions, please feel free to call Erica Tait, FHWA, at 317-226-7481/erica.tait@dot.gov or Cecilia Crenshaw, FTA, at 317/705-1268/ cecilia.crenshaw@dot.gov.

Sincerely,

MICHELL Digitally signed by MICHELLE B ALLEN Date: 2020.12.21 07:08:01 -05'00'

Michelle Allen Team Leader, PEAR FHWA Indiana Division

cc:

Indiana MPO Council Roy Nunnally, INDOT Larry Buckel, INDOT Erin Hall, INDOT Cecilia Crenshaw, FTA Rick Drumm, FHWA Mike Holowaty, INDOT Brandon Burgoa, INDOT Sincerely,

JASON M CIAVARELLA

Digitally signed by JASON M CIAVARELLA Date: 2020.12.16 07:36:01 -06'00'

Jay Ciavarella Director, Office of Planning & Program Development FTA Region V

Appendix F

TRANSIT OPERATOR LOCAL MATCH ASSURANCE

Transit Operator Local Match Assurance



DRAFT - Transit Operator Local Match Assurance

FY 2022 Federal Highway Administration (FHWA) Planning Funds (PL) and Federal Transit Administration (FTA) Section 5303 Planning Funds:

The City of Bloomington Public Transportation Corporation (hereinafter referred to as the "Transit Provider")
HEREBY GIVES ITS ASSURANCES THAT the local matching requirements for its FY 2022 FHWA and
FTA grants shall be met. The MPO is requesting federal FHWA and FTA Planning grant funds totaling
\$53,200, requiring \$13,300 local match for Bloomington Transit work elements and study. As specified in the
FY 2022 Unified Planning Work Program (UPWP), the Transit Provider shall be responsible for \$66,500 of
the total grant, requiring \$13,300 in local match for the following UPWP elements:

- 1) Element 503 Bloomington Transit Alternative Fuels and Infrastructure Assessment
- Element 504 Annual Passenger Count Data Collection for estimates of annual passenger miles
- 3) Element 504 Annual Passenger Count Report

| Date | 8 | |
|------|---|-----|
| | mington Public Transportation Corporat d Name of Applicant | ion |
| By: | | |
| | Lew May | |
| | General Manager | |
| | Bloomington Transit | |

Appendix G

ADOPTION RESOLUTIONS & APPROVAL LETTER

Adoption Resolutions



ADOPTION RESOLUTION FY 2021-02

RESOLUTION ADOPTING THE FISCAL YEAR 2021-2022 UNIFIED PLANNING WORK PROGRAM as presented to the Policy Committee of the Bloomington/Monroe County Metropolitan Planning Organization on April 9, 2021.

- WHEREAS, the Bloomington/Monroe County Metropolitan Planning Organization (BMCMPO) is the organization designated by the Governor of Indiana as the Metropolitan Planning Organization responsible for carrying out, with the State of Indiana, the provisions of 23 U.S.C. 134, and capable of meeting the requirements thereof for the Bloomington, Indiana urbanized area; and
- WHEREAS, The BMCMPO must develop and adopt a Unified Planning Work Program (UPWP) detailing all planning activities that are anticipated in the MPO urbanized area over the identified fiscal programming years and document the work that will be performed with federal highway and transit planning funds; and
- **WHEREAS**, the work conducted to create the Unified Planning Work Program was performed under Work Element 100 of the *Fiscal Year 2021-2022 Unified Planning Work Program*

NOW, THEREFORE, BE IT RESOLVED:

- (1) The Bloomington/Monroe County Metropolitan Planning Organization hereby adopts the Fiscal Year 2021-2022 Unified Planning Work Program; and
- (2) That the adopted document shall be forwarded to all relevant public officials and government agencies, and shall be available for public inspection during regular business hours at the City of Bloomington Planning Department, located in the Showers Center City Hall at 401 North Morton Street, Bloomington, Indiana.

| PASSED AND ADOPTED by the BMCMPO F | Policy Committee upon this 9 rd day of April 2021. |
|------------------------------------|---|
| | |
| | |
| Lisa J Ridge | Attest: Patrick Martin |
| BMCMPO Policy Committee Chair | BMCMPO Senior Transportation Planner |



Moving Public Transportation Into the Future

Coordinated Public Transit – Human Service Transportation Plan 2021 Update

TRANSPORTATION FOR OLDER ADULTS,
INDIVIDUALS WITH DISABILITIES, PEOPLE WITH
LOW INCOMES, & GENERAL PUBLIC
MARCH 2021

Agenda

- Project Overview/Section 5310 Program
- Needs Assessment Information
- ◆ 2012 Coordinated Plan
- Discussion
 - Unmet Needs and Gaps in Service
 - Potential Solutions
- Next Steps

What Is A Coordinated Plan?

- Identifies Unmet Transportation Needs and Gaps in Service in the Community
- Prioritizes Goals and Strategies to address
 Unmet Needs
- Identifies Opportunities for Collaboration and Coordination of Services
- Must be Locally Developed and Adopted

Section 5310 Funding

- Projects Must Be Included in the Coordinated
 Plan
- Enhanced Mobility for Older adults and Individuals with Disabilities
 - 49 U.S.C. Section 5310
- Funds Support Capital Needs of Non-Profit
 Organizations and/or Public Transit Systems

5310 Small Urban Funding

- Non-Profit Organizations (first priority)
 - Vehicles to Meet Needs of Older Adults and People with Disabilities
- Public Transit Systems
 - Vehicles for ADA Complementary Paratransit or New Public Transportation Services and Alternatives Beyond Those Required by the ADA, Designed to Assist Older Adults and People with Disabilities

Transportation Public Survey

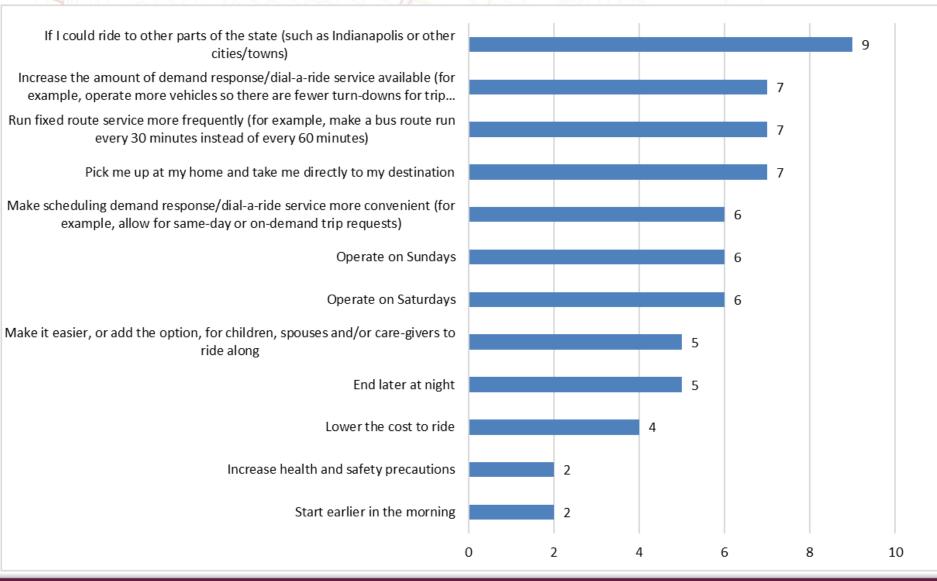
AVAILABLE NOW

 We Need to Hear from You and Your Neighbors, Consumers, and Friends

https://www.surveymonkey.com/r/Indiana_Transpo rtation

- Spanish Version Available
- Print and Large Print Available

What Changes Could Be Made?

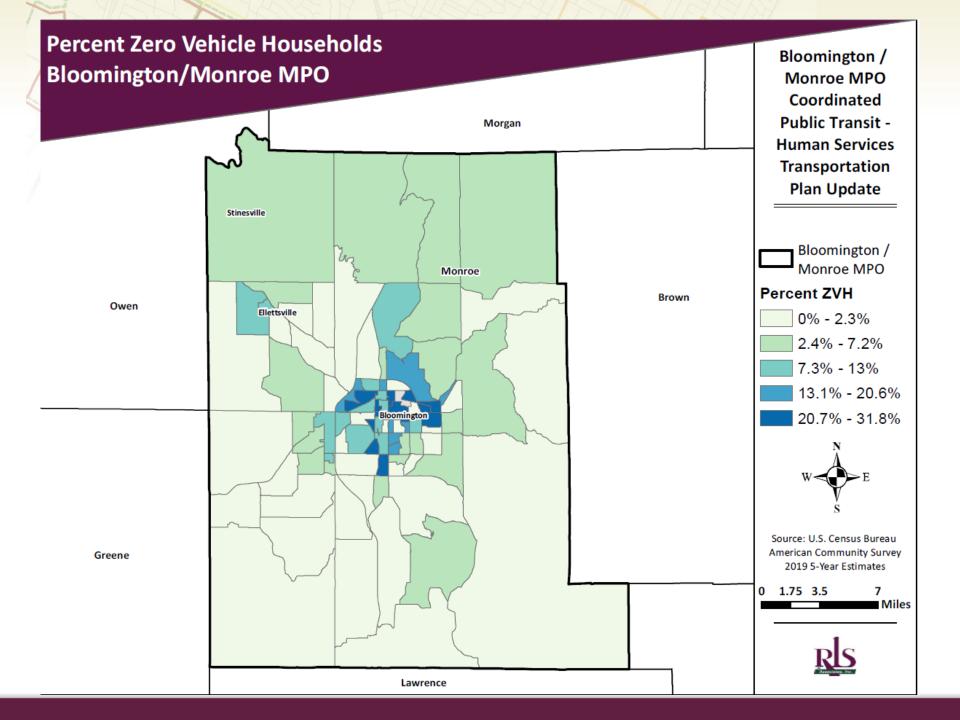


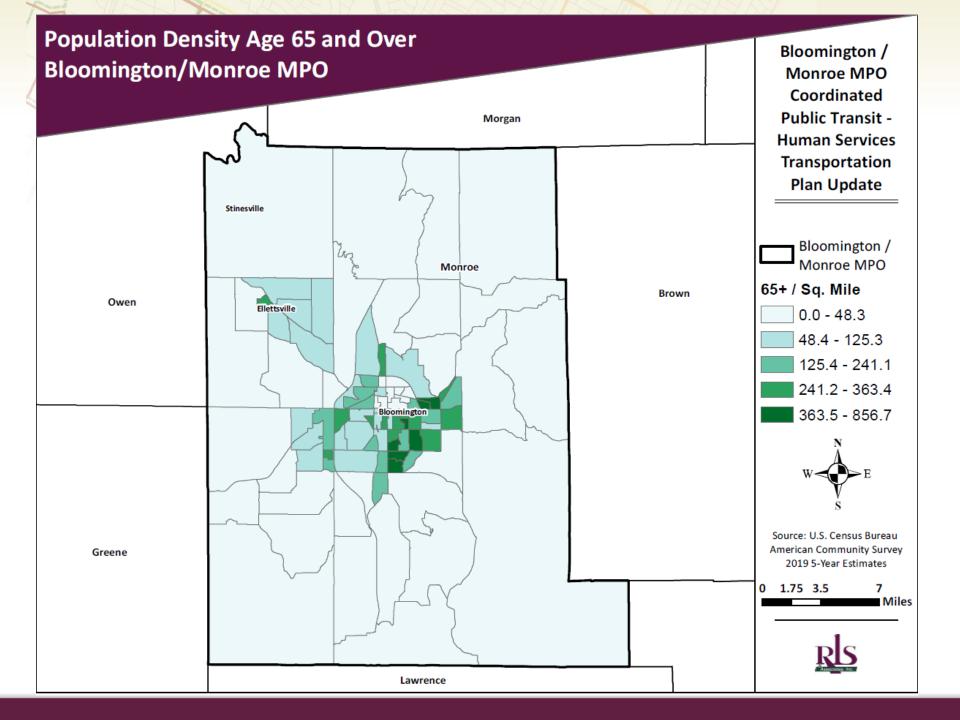
Comments/Suggestions

- "BT access same day ride online"
- "Service from outside the city to areas within"
- "Existing public transit routes take too long."
- * "Need same day services. Need providers who can transport large power wheelchairs especially to other counties like Lawrence, Johnson, Morgan, Marion, Vigo."

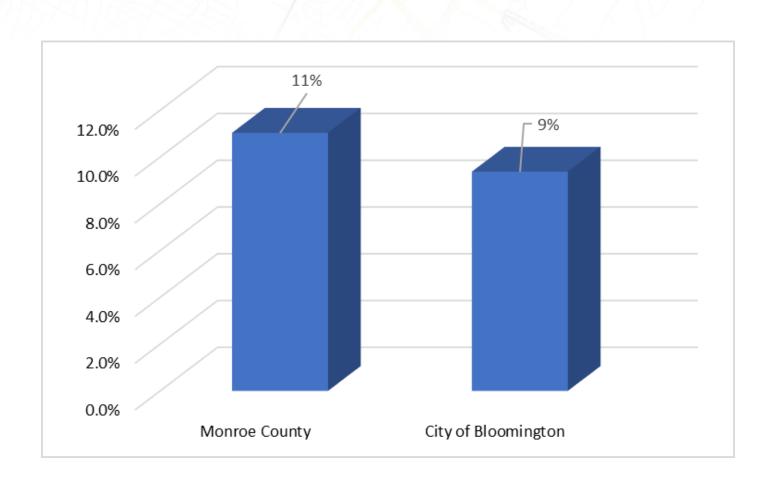
Comments/Suggestions

- "Regular transit services to BT connections would be helpful."
- "More options for medical transportation would be helpful for patients I work with"
- "Expand BTown access to outside of Bloomington city limits"





Individuals with Disabilities



Transportation Providers

- Providers include ALL Public, Private, Non-Profit, Volunteer, Government, and Human Service Agency Programs
 - Participation is Not Limited to Organizations that Serve Older Adults and Individuals with Disabilities
 - Every Part of the Network of Services is Important

Transportation Providers

- Bloomington Transit
- ◆ Rural Transit
- IU Campus Bus
- Beloved Transportation
- SafeMed
- El Shadday Incorporated
- Uber/Lyft

Who Are We Missing?

Mobility Needs - 2012

- Transit Operating Hours after 8pm/on Sundays
- Bus Stop Accessibility/Annunciators on Buses
- Paratransit Operating Hours/Coverage
- Same-day Paratransit
- Transportation Affordability
 - Bike/Pedestrian Facilities
- Transportation Options Education/Safety Education for Users of All Modes
- Lack of Coordination Between Providers

2012 Strategies

- Acquire Accessible Vehicles
- Ensure Information is Available
- Voucher System for Older Adults/People with Disabilities
- Volunteer Transportation Network
- Encourage Mobility Management and Coordination
- Develop a Transportation Guide for Older Adults and People with Disabilities

2012 Strategies

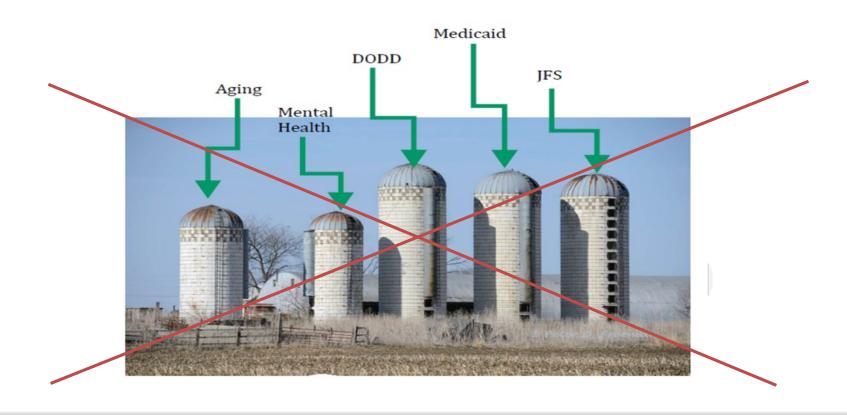
- Extend BT Access Hours to 11pm/Sundays
- Extend BT Access to City Limits
- Same-day BT Access
- Grant Funding for Organizations Serving Older Adults/People with Disabilities including Rural Transit and Accessible Taxi Providers
- Travel Training
- Accessible Bus Stops
- Annunciators

What is Mobility Management?

- Evolving Concept that Aims to Improve Specialized Transportation, Particularly for Veterans, Older Adults, People with Disabilities, and Individuals with Lower Incomes
- Looks Beyond a Single Transportation Service or Solution to a "Family of Services"
 Philosophy that Can Offer a Wide Range of Services and Options

Person-Centered Mobility

 Mobility Management Places the Person and their Mobility Experience at the Center



Discussion

- + Have Transportation Needs in the Community Changed?
- What Strategies Could Help Meet Needs?
- ♦ What Plans are on the Horizon?
- Would More Coordination Help?

Next Steps

- Continue the Needs Assessment and Analysis
 - Gather Survey Input
 - Document Existing Services/Gaps
 - Conduct focus group for older adults, people with disabilities, and human service agencies
- Develop Draft Coordinated Plan Goals & Strategies
- Reconvene for Review/Prioritize Goals and Strategies
- ◆ Plan Adoption (August 2021)



We appreciate your participation!

THANK YOU FOR YOUR TIME!